

Consolidated Financial Statements

For the years ended December 31, 2023 and 2022

(In Canadian Dollars, unless otherwise noted)



Suite 1500, 9888 Jasper Avenue NW Edmonton, Alberta T5J 5C6
T. 780.424.3000 | F. 780.429.4817 | W. krpgroup.com

March 31, 2024 Edmonton, Alberta

INDEPENDENT AUDITOR'S REPORT

To the Shareholders of Cathedra Bitcoin Inc.

Opinion

We have audited the consolidated financial statements of Cathedra Bitcoin Inc. and its subsidiaries (the Company), which comprise the consolidated statements of financial position as at December 31, 2023 and 2022, and the consolidated statements of income and comprehensive income, changes in equity and cash flows for the years then ended, and notes to the consolidated financial statements, including a summary of material accounting policy information.

In our opinion, the accompanying consolidated financial statements present fairly, in all material respects, the consolidated financial position of the company as at December 31, 2023 and 2022, and the consolidated financial performance and consolidated cash flows for the years then ended in accordance with International Financial Reporting Standards (IFRS).

Basis for Opinion

We conducted our audit in accordance with Canadian generally accepted auditing standards. Our responsibilities under those standards are further described in the *Auditor's Responsibilities* for the Audit of the Consolidated Financial Statements section of our report. We are independent of the company in accordance with ethical requirements that are relevant to our audit of the consolidated financial statements in Canada, and we have fulfilled our other ethical responsibilities in accordance with these requirements. We believe that the audit evidence we have obtained is sufficient and appropriate to provide a basis for our opinion.

Key Audit Matters

Key audit matters are those matters that, in our professional judgment, were of most significance in the audit of the consolidated financial statements of the current period. These matters were addressed in the context of the audit of the consolidated financial statements as a whole, and in forming the auditor's opinion thereon, and we do not provide a separate opinion on these matters. For the matters below, our description of how our audit addressed these matters is provided in that context.

Revenue from digital currencies mined and held

We refer to the financial statement summary of material accounting policy information on digital currencies mined and held and related disclosure in Note 5.

For the year ended December 31, 2023, revenue generated from digital currencies mining amounted to \$10,924,611 and the Company held digital currencies of \$1,840,251 as at December 31, 2023. The Company recognizes revenue from the provision of transaction verification services within digital currency blockchains. As consideration for these services, the Company receives digital currency from each specific blockchain in which it participates. Revenue is measured based on the fair value of the coins received.

Independent Auditor's Report to the Shareholders of Cathedra Bitcoin Inc. (continued)

Revenue from digital currencies mined and held is significant to our audit because mining of digital currencies is an emerging industry with unique technological aspects that raise a number of auditing challenges. Given the nature of this revenue stream and related holdings, significant audit efforts are required.

To address the risk for material misstatement on revenue from digital assets mined, our audit procedures included, amongst other procedures:

- Obtained assistance from professionals with specialized skills in distributed ledger technology, digital currencies and cryptography.
- · Assessed the miners for their performance.
- Conducted substantive analytical procedures with a high degree of precision, which include tests of the accuracy, valuation and completeness of the underlying data.
- Traced digital currencies received and recognized as revenue and held directly to the blockchain.
- Assessed the recognition and valuation processes and practices.
- Assessed the Service Organization Controls Report (the "SOC Report") of the third-party
 custodian and mining pools attesting to the appropriateness and effectiveness of the internal
 control systems established by the parties and to assess the design and operating
 effectiveness of the Company's complementary user entity controls.
- Tested the value of digital currencies received and recognized as revenue and held using the daily quoted price from a reputable source.

We assessed the adequacy of the Company's disclosures related to revenue recognition and digital currencies.

Investments

We refer to the financial statement summary of material accounting policy information on investments and related disclosure in Note 4.

At December 31, 2023, the reported value of investments amounted to \$1,655,134.

The investment acquisition is significant to our audit because of the significant estimates and assumptions management makes with regard to the fair values of assets and liabilities transferred to acquire the investment interest and the derecognition of investment in associate due to the loss of significant influence. This matter required a high degree of auditor judgment and an increased extent of effort when performing audit procedures to evaluate the reasonableness of management's estimates, including the need to involve our valuation experts.

To address the risk for material misstatement on the investment acquisition, our audit procedures included, amongst other procedures:

- Evaluated, with the assistance of our valuation experts, the reasonableness of management's estimates of the fair value of the investment.
- Tested the mathematical accuracy of management's calculations.
- Assessed the consistency of the assumptions used with other accounting estimates.

We assessed the adequacy of the Company's disclosures related the investment.

Other Information

Management is responsible for the other information. The other information comprises the information, other than the consolidated financial statements and our auditor's report thereon, which includes Management's Discussion and Analysis.

Our opinion on the financial statements does not cover the other information and we do not express any form of assurance conclusion thereon. In connection with our audit of the financial statements, our responsibility is to read the other information identified above and, in doing so, consider whether the other information is materially inconsistent with the financial statements or our knowledge obtained in the audit, or otherwise appears to be materially misstated.

We obtained Management's Discussion and Analysis prior to the date of this auditor's report. If, based on the work we have performed on this other information, we conclude that there is a material misstatement of this other information, we are required to report that fact in this auditor's report. We have nothing to report in this regard.

Responsibilities of Management and Those Charged with Governance for the Consolidated Financial Statements

Management is responsible for the preparation and fair presentation of the consolidated financial statements in accordance with IFRS, and for such internal control as management determines is necessary to enable the preparation of consolidated financial statements that are free from material misstatement, whether due to fraud or error.

In preparing the consolidated financial statements, management is responsible for assessing the company's ability to continue as a going concern, disclosing, as applicable, matters related to going concern and using the going concern basis of accounting unless management either intends to liquidate the company or to cease operations, or has no realistic alternative but to do so.

Those charged with governance are responsible for overseeing the company's financial reporting process.

Auditor's Responsibilities for the Audit of the Consolidated Financial Statements

Our objectives are to obtain reasonable assurance about whether the consolidated financial statements as a whole are free from material misstatement, whether due to fraud or error, and to issue an auditor's report that includes our opinion. Reasonable assurance is a high level of assurance, but is not a guarantee that an audit conducted in accordance with Canadian generally accepted auditing standards will always detect a material misstatement when it exists. Misstatements can arise from fraud or error and are considered material if, individually or in the aggregate, they could reasonably be expected to influence the economic decisions of users taken on the basis of these consolidated financial statements.

As part of an audit in accordance with Canadian generally accepted auditing standards, we exercise professional judgment and maintain professional skepticism throughout the audit. We also:

- Identify and assess the risks of material misstatement of the consolidated financial statements, whether due to fraud or error, design and perform audit procedures responsive to those risks, and obtain audit evidence that is sufficient and appropriate to provide a basis for our opinion. The risk of not detecting a material misstatement resulting from fraud is higher than for one resulting from error, as fraud may involve collusion, forgery, intentional omissions, misrepresentations, or the override of internal control.
- Obtain an understanding of internal control relevant to the audit in order to design audit procedures that are appropriate in the circumstances, but not for the purpose of expressing an opinion on the effectiveness of the company's internal control.
- Evaluate the appropriateness of accounting policies used and the reasonableness of accounting estimates and related disclosures made by management.

Independent Auditor's Report to the Shareholders of Cathedra Bitcoin Inc. (continued)

- Conclude on the appropriateness of management's use of the going concern basis of accounting and, based on the audit evidence obtained, whether a material uncertainty exists related to events or conditions that may cast significant doubt on the company's ability to continue as a going concern. If we conclude that a material uncertainty exists, we are required to draw attention in our auditor's report to the related disclosures in the consolidated financial statements or, if such disclosures are inadequate, to modify our opinion. Our conclusions are based on the audit evidence obtained up to the date of our auditor's report. However, future events or conditions may cause the company to cease to continue as a going concern.
- Evaluate the overall presentation, structure and content of the consolidated financial statements, including the disclosures, and whether the consolidated financial statements represent the underlying transactions and events in a manner that achieves fair presentation.
- Obtain sufficient appropriate audit evidence regarding the financial information of the entities or business activities within the Company to express an opinion on the consolidated financial statements. We are responsible for the direction, supervision and performance of the group audit. We remain solely responsible for our audit opinion.

We communicate with those charged with governance regarding, among other matters, the planned scope and timing of the audit and significant audit findings, including any significant deficiencies in internal control that we identify during our audit.

We also provide those charged with governance with a statement that we have complied with relevant ethical requirements regarding independence, and to communicate with them all relationships and other matters that may reasonably be thought to bear on our independence, and where applicable, related safeguards.

From the matters communicated with those charged with governance, we determine those matters that were of most significance in the audit of the financial statements of the current period and are therefore the key audit matters. We describe these matters in our auditor's report unless law or regulation precludes public disclosure about the matter or when, in extremely rare circumstances, we determine that a matter should not be communicated in our report because the adverse consequences of doing so would reasonably be expected to outweigh the public interest benefits of such communication.

The engagement partner on the audit resulting in this independent auditor's report is Justin Rousseau.

Kingston Ross Pasnak LLP
Kingston Ross Pasnak LLP

Chartered Professional Accountants



Consolidated Statements of Financial Position

As at December 31

(In Canadian Dollars, unless otherwise noted)

	December 31, 2023	December 31, 2022
Assets		
Current assets		
Cash and cash equivalents (Note 19)	\$ 726,973	\$ 3,224,504
Digital currencies (Note 5)	1,840,251	39,499
Receivables (Note 15)	87,548	157,854
Accrued receivable (Note 6)	-	1,240,733
Prepaid expenses	351,609	425,785
Deposits (Note 7)	972,943	3,381,471
	3,979,324	8,469,846
Non-current assets		
Deposits (Note 7)	752,390	215,552
Receivables (Note 15)	44,381	38,035
Property and equipment (Note 8)	10,698,471	13,713,264
Right-of-use asset (Note 9)	1,728,176	-
Investment in associates (Note 3)	-	3,014,128
Investments (Note 4)	1,655,134	312,925
Total assets	\$ 18,857,876	\$ 25,763,750
Liabilities		
Current liabilities		
Accounts payable and accrued liabilities (Note 10)	\$ 2,177,104	\$ 2,314,578
Decommissioning liability (Note 11)	74,555	-
Current portion of lease liability (Note 9)	1,554,238	149,174
	3,805,897	2,463,752
Non-current liabilities		
Lease liability (Note 9)	629,369	328,934
Convertible loan (Note 12)	5,167,957	18,196,163
Total liabilities	9,603,223	20,988,849
Equity		
Share capital (Note 13)	49,589,582	37,455,772
Reserves (Note 14)	15,797,177	19,064,553
Deficit	(56,132,106)	(51,745,424)
Total equity	9,254,653	4,774,901
Total liabilities and equity	\$ 18,857,876	\$ 25,763,750
Noture of enerations (Note 1)		

Nature of operations (Note 1) Subsequent events (Note 22)

Approved by the Board of Directors and authorized for issue on March 28, 2024:

<u>"Antonın Scalia"</u>	_Director	"David Jaques"	Directo
	_		
The accompanying notes are a	n integral part of thes	e consolidated financial statements	
The accompanying notes are ar	ri iritegrai part or tires	s consolidated ilitaricial statements).



Consolidated Statements of Loss and Comprehensive Loss

(In Canadian Dollars, unless otherwise noted)

	Dec	Year ended ember 31, 2023	De	Year ended cember 31, 2022
Revenue (Note 5)	\$	10,924,611	\$	8,809,104
Cost of revenue				
Operating costs		(6,437,513)		(6,389,481)
Depreciation (Notes 8 and 9)		(6,513,713)		(7,636,001)
Gross profit (loss)		(2,026,615)		(5,216,378)
Gain (loss) on sale of digital currencies		72,756		(5,006,134)
Net loss before operating expenses		(1,953,859)		(10,222,512)
Operating expenses		(, = = -, = = -,		
Director fees (Note 15)		118,920		203,097
Decommissioning expense (Note 11)		75,711		-
Depreciation (Note 8 and 9)		10,880		73,885
Interest expense		2,930,701		3,767,144
Management and consulting fees (Note 15)		157,379		153,350
Office and administration		493,287		748,259
Professional fees		419,102		591,102
Salaries and wages (Note 15)		713,938		1,262,031
Share-based compensation (Note 14 and 15)		1,606,403		5,766,906
Transaction costs		-		276,737
Travel		60,580		72,673
		(6,586,901)		(12,915,184)
Operating loss		(8,540,760)		(23,137,696)
Foreign exchange losses		(1,128,898)		3,914,326
Gain on purchase of equipment (Note 8)		(.,0,000)		102,917
Gain on share exchange (Note 3)		_		784,233
Gain on settlement of debt (Note 12)		5,482,266		(39,136)
Interest income		116,926		26,412
Write down of investment (Note 4)		(1,744,128)		20,412
Unrealized gain on investment (Note 4)		72,210		_
Gain on sale of coupons and credits (<i>Note 6</i>)		264,362		_
Loss on sale of equipment		204,302		(1,096,968)
Write down of mining equipment (Note 8)		_		(26,660,814)
Write down of mining equipment (Note o)		3,062,738		(22,969,030)
Income (loss) from continuing operations before income taxes		(5,478,022)		(46,106,726)
Income tax expense		(5,476,022)		(40,100,720)
Current income tax recovery (expense) (Note 16)		(2 147)		1,316,493
Deferred income tax recovery (expense) (Note 16)		(3,147)		(198,586)
Beleffed filediffe tax receivery (expense) (Note 10)		(3,147)		1,117,907
Income (loss) from continuing operations				
Loss from discontinued operations		(5,481,169)		(44,988,819) (42,247)
·		(5,481,169)		(45,031,066)
Net loss Other comprehensive income		(5,461,169)		(43,031,000)
Items that may be reclassified subsequently to profit or loss				
Translation adjustment		000 255		(709,302)
Revaluation gain on digital currencies		909,355 140,686		724,553
Revaluation gain on digital currencies		,		
Net comprehensive loss	\$	1,050,041 (4,431,128)	\$	15,251 (45,015,815)
·	*	(2, 12 1, 120)	·	(15,515,515)
Basic earnings (loss) per share	\$	(0.04)	\$	(0.43)
Weighted average number of common shares outstanding - basic	•	137,023,489		105,035,160
Diluted earnings (loss) per share	\$	(0.04)	\$	(0.34)
Weighted average number of common shares outstanding - diluted	-	137,023,489	•	133,831,176



Consolidated Statements of Changes in Equity For the years ended December 31

(In Canadian Dollars, unless otherwise noted)

	Number of	1	Capital	Revaluation	Reserve - Cumulative translation	Reserve - Equity	Accumulated	
	shares		amount	surplus	adjustment	reserved	deficit	Total
Balance, as at December 31, 2021	86,222,684	\$	29,570,903	\$ 1,128,548	\$ 917,936	\$ 9,684,127	\$ (6,714,358) \$	34,587,156
Shares issued for purchase of assets	1,000,000		455,000	-	-	-	-	455,000
Units issued for private placement	25,916,667		5,748,749	-	-	3,581,251	-	9,330,000
Exercise of stock options	1,900,000		433,694	-	-	(161,194)	-	272,500
Shares issued for restricted share units	3,492,347		1,301,996	-	-	(1,301,996)	-	-
Share issuance costs	-		(54,570)	-	-	-	-	(54,570)
Share based compensation	-		-	-	-	5,766,906	-	5,766,906
Repayment of convertible debt	-		-	-	-	(566,276)	-	(566,276)
Revaluation gain on digital currencies	-		-	724,553	-	-	-	724,553
Translation adjustment	-		-	-	(709,302)	-	-	(709,302)
Net loss for the year	-		-	-	-	-	(45,031,066)	(45,031,066)
Balance, as at December 31, 2022	118,531,698	\$	37,455,772	\$ 1,853,101	\$ 208,634	\$ 17,002,818	\$ (51,745,424) \$	4,774,901
Balance, December 31, 2022	118,531,698	\$	37,455,772	\$ 1,853,101	\$ 208,634	\$ 17,002,818	\$ (51,745,424) \$	4,774,901
Shares issued for debt settlement (Note 12,13)	114,957,745		11,866,145	-	-	-	-	11,866,145
Shares issued for restricted share units (Note 14)	2,539,591		267,665	-	-	(267,665)	-	-
Share based compensation (Note 14)	-		-	-	-	1,606,403	-	1,606,403
Modification of convertible debt (Note 12,13)	-		-	-	-	(5,656,155)	1,094,487	(4,561,668)
Revaluation gain on digital currencies	-		-	140,686	-	-	-	140,686
Translation adjustment	-		-	-	909,355	-	-	909,355
Net loss for the year	-		-	-	-	-	(5,481,169)	(5,481,169)
Balance, as at December 31, 2023	236,029,034	\$	49,589,582	\$ 1,993,787	\$ 1,117,989	\$ 12,685,401	\$ (56,132,106) \$	9,254,653

The accompanying notes are an integral part of these consolidated financial statements.



Consolidated Statements of Cash Flows

(In Canadian Dollars, unless otherwise noted)

in Canadian Dollars, unless otherwise noted)	Year ended	Year ended
	December 31, 2023	December 31, 2022
Operating activities		
Net loss	\$ (5,481,169)	
Depreciation	6,524,593	7,709,886
Share-based compensation	1,606,402	5,766,906
Loss (gain) on debt settlement	-	39,136
Write down of mining equipment	-	26,660,814
Interest accretion	2,537,382	3,767,143
Interest income	(116,926)	(1,304)
Loss (gain) on sale of digital currencies	(72,756)	5,006,134
Loss on sale of equipment		1,096,968
Write down of investments	1,776,821	-
Unrealized gain on investments	(104,903)	(400.047)
Gain on acquisition of equipment	-	(102,917)
Gain on share exchange agreement	-	(784,233)
Gain on settlement of debt	(5,482,266)	-
Bitcoin paid for services	737,549	1,415,832
Foreign exchange	1,115,642	(2,576,766)
Current income tax recovery	-	(1,316,493)
Decommissioning expense	75,711	-
Deferred income tax expense	-	198,586
Change in non-cash working capital components		
Deposits	(837,091)	12,017,034
Receivables	(3,577)	(107,158)
Accrued receivable	1,309,374	(1,240,733)
Prepaid expenses	74,005	(392,602)
Accounts payables and accrued liabilities	(62,920)	(169,833)
Interest payable	-	(148,151)
Digital currencies	(10,838,584)	(8,291,420)
Cash flows provided by (used in) operating activities	(7,242,713)	3,515,763
Interest paid	(890,912)	(1,058,385)
Interest received	(0.400.000)	7,359
Net cash flows provided by (used in) continuing operating activities	(8,133,625)	2,464,737
Net cash flows provided by (used in) operating activities - discontinued operations	(0.400.005)	84,754
Net cash flows provided by (used in) operating activities	(8,133,625)	2,549,491
Investing activities		
Purchase of property and equipment (Note 9)	(52,668)	(25,325,507)
Proceeds on sale of bitcoin (Note 5)	8,754,231	12,550,806
Net cash flows used in continuing investing activities	8,701,563	(12,774,701)
Net cash flows used in investing activities - discontinued operations	-	(463,567)
Cash provided by (used in) investing activities	8,701,563	(13,238,268)
Financing activities		
Proceeds on issuance of units (Note 13)	-	9,330,000
Proceeds from exercise of stock options (Note 13)	-	272,500
Repayment of loan payable	-	(15,530,033)
Repayment of convertible loan (Note 12)	(2,085,290)	(2,604,320)
Proceeds from loan payable, net of transaction costs	-	14,949,538
Share issuance costs (Note 13)	-	(54,570)
Payment on lease obligations (Note 9)	(1,365,885)	(174,968)
Cash provided by (used in) financing activities	(3,451,175)	6,188,147
Change in cash during the year	(2 883 235)	(4 500 620)
Effect of exchange rate changes on cash	(2,883,236) 385,705	(4,500,630)
Cash, beginning of year	3,224,504	(1,718,484)
Cash, end of year		9,443,618 \$ 3,224,504
Gasii, ciiu di yeai	\$ 726,973	\$ 3,224,504

Notes to the Consolidated Financial Statements For the years ended December 31, 2023 and 2022

(In Canadian Dollars, unless otherwise noted)



1. Nature of Operations

Cathedra Bitcoin Inc. (the "Company" or "Cathedra") was incorporated under the Business Corporations Act (Ontario) on July 13, 2011. The Company's registered and records office is located at 320 – 638 Broughton Street, Vancouver, British Columbia, Canada, V6G 3K3. The Company's common shares are listed under the symbol "CBIT" on the TSX Venture Exchange and "CBTTF" on the OTCQX Best Market.

Cathedra is a Bitcoin company that believes sound money and abundant energy are the keys to human flourishing. As at December 31, 2023, the Company has diversified bitcoin mining operations across three states and five locations in the United States. The Company is focused on managing and expanding its portfolio of hash rate through a diversified approach to site selection and operations, utilizing multiple energy sources across various jurisdictions.

These consolidated financial statements have been prepared on a going concern basis which contemplates that the Company will continue operations for the foreseeable future and will be able to realize its assets and discharge its liabilities in the normal course of business. These consolidated financial statements do not give effect to adjustments that would be necessary to the carrying values and classification of assets and liabilities should the Company be unable to continue as a going concern. The Company has relied on additional equity and debt financing, in addition to operating cash flow, to fund its operations. Although the Company has been successful in the past in obtaining financing and it believes that it will continue to be successful, there is no assurance that it will be able to obtain adequate financing in the future or that such financing will be available on terms that are advantageous to the Company.

2. Material Accounting Policy Information

Statement of Compliance

These consolidated financial statements have been prepared in accordance with International Financial Reporting Standards ("IFRS") issued by the International Accounting Standards Board ("IASB") and interpretations issued by the International Reporting Interpretation Committee ("IFRIC") for all periods presented.

The consolidated financial statements were approved by the Board of Directors of the Company on March 28, 2024.

Basis of Presentation

These consolidated financial statements have been prepared on an accrual basis and are based on historical cost basis except for certain financial instruments which are measured at their fair value as explained in the accounting policies set out below.

Notes to the Consolidated Financial Statements For the years ended December 31, 2023 and 2022

(In Canadian Dollars, unless otherwise noted)



2. Material Accounting Policy Information (cont'd)

Basis of Consolidation

The consolidated financial statements include the accounts of the Company and its wholly-owned subsidiaries, which are controlled by the Company. Control is achieved when the parent company is exposed, or has rights, to variable returns from its involvement with the investee and has the ability to affect those returns through its power over the investee. Specifically, the Company controls an investee if, and only if, the Company has all of the following: (i) power over the investee (i.e. existing rights that give it the current ability to direct the relevant activities of the investee); (ii) exposure, or rights, to variable returns from its involvement with the investee; and (iii) the ability to use its power over the investee to affect its returns.

The financial statements of the subsidiaries are included in these financial statements from the date that control commences until the date that control ceases. All significant inter-company balances and transactions are eliminated on consolidation.

As of December 31, 2023, the Company had the following wholly-owned subsidiaries:

- Fortress Blockchain Holdings Corp. incorporated in the province of British Columbia, Canada; and

Fortress Blockchain Holdings Corp. has the following wholly-owned subsidiary:

- Fortress Blockchain (US) Holdings Corp. ("Fortress US") incorporated in Washington, USA.

Fortress US has the following wholly-owned subsidiary as of December 31, 2023 and 2022:

- Cathedra Lease Co LLC ("Lease Co") incorporated in New Hampshire, USA.

During the year ended December 31, 2023, the Company dissolved the following wholly-owned subsidiaries: Hash Stream Inc., Standard Resources LLC, Chronos SPV LLC, Entelechy Bitcoin SPV LLC and Portage Resource Holdings LLC. The assets and liabilities of the companies dissolved were assumed by Fortress US.

As of December 31, 2022, the Company had the following wholly-owned subsidiaries:

- Fortress Blockchain Holdings Corp. incorporated in the province of British Columbia, Canada; and
- Hash Stream Inc. incorporated in the province of Ontario, Canada.

Fortress Blockchain Holdings Corp. has the following wholly-owned subsidiary:

- Fortress Blockchain (US) Holdings Corp. ("Fortress US") incorporated in Washington, USA.

Fortress US has the following wholly-owned subsidiaries:

- Standard Resources LLC (formerly Hephaestus Bitcoin SPV LLC) ("Standard") incorporated in Washington, USA;
- Chronos SPV LLC (formerly Chronos Bitcoin SPV LLC) ("Chronos") incorporated in Washington, USA;
- Entelechy Bitcoin SPV LLC ("Entelechy") incorporated in Washington, USA; and
- Portage Resource Holdings LLC ("Portage") incorporated in Ohio, USA.

During the year ended December 31, 2022, the Company sold its wholly-owned subsidiary, The Good Shepherd Land and Livestock Company Limited ("TGS") (see note 3).

Notes to the Consolidated Financial Statements For the years ended December 31, 2023 and 2022

(In Canadian Dollars, unless otherwise noted)



2. Material Accounting Policy Information (cont'd)

Functional and Presentation Currency

Transactions undertaken in foreign currencies are translated into Canadian dollars at daily exchange rates prevailing when the transactions occur. Monetary assets and liabilities denominated in foreign currencies are translated at period-end exchange rates and non-monetary items are translated at historical exchange rates. Realized and unrealized exchange gains and losses are recognized in the consolidated statements of comprehensive loss. The assets and liabilities of foreign operations are translated into Canadian dollars using the period-end exchange rates. Income, expenses, and cash flows of foreign operations are translated into Canadian dollars using average exchange rates. Exchange differences resulting from the translation of foreign operations into Canadian dollars are recognized in other comprehensive loss and accumulated in equity.

The functional currency of Cathedra and Fortress Blockchain Holdings Corp. is the Canadian dollar while the functional currency of Fortress US and Lease Co is the US dollar.

Comprehensive income (loss)

Total comprehensive income (loss) compromises all components of profit or loss and other comprehensive income (loss). Other comprehensive income (loss) includes gains and losses from translating the financial statements of an entity's whose functional currency differs from the presentation currency.

Critical Accounting Estimates, Judgments and Assumptions

The preparation of the Company's consolidated financial statements in conformity with IFRS requires management to make judgments, estimates, and assumptions about the carrying amounts of assets and liabilities that are not readily apparent from other sources. The estimates and associated assumptions are based on historical experience and other factors that are considered to be relevant. Actual results may differ from these estimates.

The estimates and underlying assumptions are reviewed on an ongoing basis. Revisions to accounting estimates are recognized in the period in which the estimate is revised, if the revision affects only that period, or in the period of the revision and future periods, if the revision affects both current and future periods. Significant judgments, estimates and assumptions that have the most significant effect on the amounts recognized in the consolidated financial statements are described below.

Significant Judgments

Revenue recognition

The Company recognizes revenue from the provision of transaction verification services within digital currency networks, commonly termed "cryptocurrency mining". As consideration for these services, the Company receives digital currency from each specific network in which it participates ("coins"). Revenue is measured based on the fair value of the coins received. The fair value is determined using the spot price of the coin on the date of receipt, based on the daily average from https://coinmetrics.io/ ("Coin Metrics").

Notes to the Consolidated Financial Statements For the years ended December 31, 2023 and 2022

(In Canadian Dollars, unless otherwise noted)



2. Material Accounting Policy Information (cont'd)

Critical Accounting Estimates, Judgments and Assumptions (cont'd)

Significant Judgments (cont'd)

Revenue recognition (cont'd)

There is currently no specific definitive guidance in IFRS or alternative accounting frameworks for the accounting for the production and mining of digital currencies, and management has exercised significant judgement in determining appropriate accounting treatment for the recognition of revenue for mining of digital currencies. Management has examined various factors surrounding the substance of the Company's operations and the guidance in IFRS 15, Revenue from Contracts with Customers, including the stage of completion being the completion and addition of block to a blockchain and the reliability of the measurement of the digital currency received. In the event authoritative guidance is enacted by the IASB or IFRIC, the Company may be required to change its policies which could result in a change in the Company's financial position and earnings.

Going Concern

In order to assess whether it is appropriate for the company to continue as a going concern, management is required to apply judgment and make estimates with respect to future cash flow projections. In arriving at this judgment, there were several assumptions and estimates involved in calculating these future cash flow projections. This includes making estimates regarding the timing and amounts of future expenditures and the ability and timing to raising additional financing.

Significant Influence and Control

The Company lost its significant influence in Silvermoon Inc. ("Silvermoon") as the Company does not have any board representation, does not participate in policy-making processes and there were no material transactions between the companies. Consequently, the Company has ceased equity accounting for its investment in Silvermoon and now accounts for the Silvermoon common shares as investments.

Significant Estimates

Fair value of financial instruments

The individual fair value attributed to the different components of a financing transaction is determined using valuation techniques. The Company uses judgment to select the methods used to make certain assumptions and in performing the fair value calculations in order to determine (a) the values attributed to each component of a transaction at the time of the issuance; (b) the fair value measurements for certain instruments that require subsequent measurement at fair value on a recurring basis; and (c) for disclosing the fair value of financial instruments subsequently carried at amortized cost. The valuation estimates could be significantly different because of the use of judgment and the inherent uncertainty in estimating the fair value of the instrument that are not quoted in active market.

Useful life and residual value

Depreciation of the assets in the cryptocurrency data center is based on an estimate of the assets' expected life. In order to determine the useful life of the assets in the cryptocurrency mining center, assumptions are required about a range of computing industry market and economic factors, including global hash rates dedicated to proof of work mining, network difficulty, technological changes, release and availability of newer and more efficient hardware and other inputs, and production costs. Based on the data that management has reviewed, management has determined to use the straight-line method of amortization over three years, to best reflect the current expected useful life of mining equipment. Management will review its estimates and assumptions at each reporting date and will revise its assumptions if new information supports the change.

Notes to the Consolidated Financial Statements For the years ended December 31, 2023 and 2022

(In Canadian Dollars, unless otherwise noted)



2. Material Accounting Policy Information (cont'd)

Critical Accounting Estimates, Judgments and Assumptions (cont'd)

Significant Estimates (cont'd)

Impairment of non-financial assets

Impairment exists when the carrying value of an asset exceeds its recoverable amount, which is the higher of its fair value less costs to sell and its value in use. These calculations are based on available data, other observable inputs and projections of cash flows, all of which are subject to estimates and assumptions. Recoverable amounts are also sensitive to assumptions about the future usefulness of in-process development and the related marketing rights.

Taxes

The determination of the Company's tax expense for the period and deferred tax assets and liabilities involves significant estimation and judgement by management. In determining these amounts, management interprets tax legislation in a variety of jurisdictions and makes estimates of the expected timing of the reversal of deferred tax assets and liabilities, the deferral and deductibility of certain items and interpretation of the treatment for tax purposes of digital currencies by taxation authorities. Management also makes estimates of future earnings, which affect the extent to which potential future tax benefits may be used. The Company is subject to assessments by various taxation authorities, which may interpret legislation differently. These differences may affect the final amount or the timing of the payments of taxes. The Company provides for such differences where known based on management's best estimate of the probable outcome of these matters.

Digital currency valuation

Digital currency denominated assets are included in current assets. Digital currencies are carried at their fair value determined by the spot rate based on the daily average from Coin Metrics. The digital currency market is still a new market and is highly volatile; historical prices are not necessarily indicative of future value; a significant change in the market prices for digital currencies would have a significant impact on the Company's earnings and financial position.

Share-based compensation

The Company utilizes the Black-Scholes Option Pricing Model ("Black-Scholes") to estimate the fair value of stock options granted to directors, officers, employees and consultants. The use of Black-Scholes requires management to make various estimates and assumptions that impact the value assigned to the stock options including the forecast future volatility of the stock price, the risk-free interest rate, dividend yield and the expected life of the stock options. Any changes in these assumptions could have a material impact on the calculation of the share-based compensation; however, the most significant estimate is the volatility. Expected future volatility can be difficult to estimate as the Company has had limited history, is in a unique industry, and historical volatility is not necessarily indicative of future volatility.

Uncertainty of the income/loss recorded in the investment

The financial information of the investment in associates, being a private corporation, was not audited for the year ended December 31, 2023. Based on management's estimate of the income/loss on the investment in associates projected from the information provided, the income/loss in the investment in associates is not material.

Notes to the Consolidated Financial Statements For the years ended December 31, 2023 and 2022

(In Canadian Dollars, unless otherwise noted)



2. Material Accounting Policy Information (cont'd)

Critical Accounting Estimates, Judgments and Assumptions (cont'd)

Significant Estimates (cont'd)

Decommissioning liability

A legal or constructive obligation to incur restoration costs may arise when mining equipment are deployed at hosting facilities. Such cost arising from the restoration of the hosting site to its original condition, discounted to their net present value, are provided for and charged to the statement of loss and comprehensive loss, as soon as the obligation to incur such costs arises. Discounting has not been performed on the obligations as at December 31, 2023 as the effect of the time value of money was not material.

Areas of significant estimates and judgments also include:

- Collectability of receivables
- Completeness of accounts payable and accrued liabilities
- Valuation of right of use assets and lease liability
- Valuation of convertible loans

Cash and cash equivalents

Cash and cash equivalents include cash, and short-term money market instruments that are readily convertible to cash.

Revenue recognition

Revenue is recorded at an amount that reflects the consideration to which the entity expects to be entitled in exchange for transferring goods or services to a customer.

The principles in IFRS 15 are applied using the following five steps:

- 1. Identify the contract(s) with a customer
- 2. Identify the performance obligation in the contract
- 3. Determine the transaction price
- 4. Allocate the transaction price to the performance obligations in the contract
- 5. Recognize revenue when (or as) the entity satisfies a performance obligation The Company has concluded that the recognition and measurement of the sale of products in all contracts is consistent with the current revenue recognition practice and therefore does not expect any transitional adjustment.

Mining and CathedraOS revenue

The Company recognizes revenue from the provision of transaction verification services within digital currency blockchains, commonly termed "cryptocurrency mining". As consideration for these services, the Company receives digital currency from each specific blockchain in which it participates ("coins"). Revenue is measured based on the fair value of the coins received. The fair value is determined using the spot price of the coin on the date of mining, based on the daily average from Coin Metrics for Bitcoin. A coin is considered earned on the completion and addition of a block to the blockchain, at which time the economic benefit is received and can be reliably measured.

Notes to the Consolidated Financial Statements For the years ended December 31, 2023 and 2022

(In Canadian Dollars, unless otherwise noted)



2. Material Accounting Policy Information (cont'd)

Property and Equipment

Property and equipment are recorded at cost less accumulated depreciation. Cost includes all expenditures incurred to bring assets to the location and condition necessary for them to be operated in the manner intended by management. Equipment under production and miners not available for use will be amortized once they are completed and are ready for use.

Miners straight-line basis over a 3-year life
Facility Asset straight-line basis over a 5-year life
Equipment straight-line basis over a 5-year life
Office equipment straight-line basis over a 3-year life
Washington Mine (right of use asset) straight-line basis over a 5-year life

Intangible assets

Definite life intangible assets are measured at cost less accumulated depreciation and any net accumulated impairment losses. Depreciation is recognized in the consolidated statements of loss and comprehensive loss on a straight-line basis over the estimated useful lives over 5 years.

Indefinite life intangibles are tested for impairment annually and required when circumstances indicate that the net carrying value may not be recoverable. The Company does not recognize any indefinite life intangibles other than its digital currencies which is discussed below.

Upon recognition of an intangible asset, the Company determines if the asset has a definite or indefinite life. In making this determination, the Company considers the expected use, expiry of agreements, the nature of the asset, and whether the value of the asset decreases over time.

Non-monetary transactions

In the normal course of its business, the Company enters into non-monetary transactions. These non-monetary transactions, which are otherwise payable in cash, are accounted for at their fair market value. Non-monetary transactions consist of digital currencies paid for its mining and revenue-sharing fees. Payments are measured at fair value using the price of the digital currencies provided at the time of the transaction.

Reserves

Equity reserves include amounts related to share issuance costs, share based compensation, foreign exchange translation adjustments and revaluation of digital currencies.

Notes to the Consolidated Financial Statements For the years ended December 31, 2023 and 2022

(In Canadian Dollars, unless otherwise noted)



2. Material Accounting Policy Information (cont'd)

Unit Placements

Proceeds from unit placements are allocated between shares and warrants issued using the residual method. Proceeds are first allocated to shares according to their fair value and any residual in the proceeds is allocated to the warrants.

Share-Based Compensation

The Company operates a stock option plan and restricted share unit ("RSU") plan. Share-based compensation to employees is measured at the fair value of the instruments issued and amortized over the vesting periods. Share-based compensation to non-employees is measured at the fair value of goods or services received or the fair value of the equity instruments issued, if it is determined the fair value of the goods or services cannot be reliably measured, and are recorded at the date the goods or services are received. The corresponding amount is recorded to reserves. The fair value of options is determined using the Black-Scholes pricing model which incorporates all market vesting conditions on grant date. The number of shares and options expected to vest is reviewed and adjusted at the end of each reporting period such that the amount recognized for services received as consideration for the equity instruments granted shall be based on the number of equity instruments that eventually vest.

Impairment of Non-financial Assets

The Company reviews the carrying amounts of its non-financial assets, including property and equipment, when events or changes in circumstances indicate the assets may not be recoverable. If any such indication exists, the recoverable amount of the asset is estimated in order to determine the extent of the impairment loss, if any. Where it is not possible to estimate the recoverable amount of an individual asset, the Company estimates the recoverable amount of the cash generating unit to which the asset belongs. Assets carried at fair value, such as digital currencies, are excluded from impairment analysis.

Recoverable amount is the higher of fair value less costs to sell and value in use. In assessing value in use, the estimated future cash flows to be derived from continuing use of asset or cash generating unit are discounted to their present value using a pre-tax discount rate that reflects current market assessments of the time value of money and the risks specific to the asset. Fair value less cost to sell is the amount obtainable from the sale of an asset or cash generating unit in an arm's length transaction between knowledgeable, willing parties, less the cost of disposal. When a binding sale agreement is not available, fair value less costs to sell can be estimated using a discounted cash flow approach with inputs and assumptions consistent with those of a market participant. If the recoverable amount of an asset or cash generating unit is reduced to its recoverable amount, an impairment loss is recognized immediately in the consolidated statement of loss and comprehensive loss. Where an impairment loss subsequently reverses, the carrying amount of the asset or cash generating unit is increased to the revised estimate of its recoverable amount, such that the increased carrying amount does not exceed the carrying amount that would have been determined had no impairment loss been recognized.

Notes to the Consolidated Financial Statements For the years ended December 31, 2023 and 2022

(In Canadian Dollars, unless otherwise noted)



2. Material Accounting Policy Information (cont'd)

Convertible Loan

Convertible loans/debentures are financial instruments which are accounted for separately dependent on the nature of their components: a financial liability and an equity instrument. The identification of such components embedded within a convertible instrument requires significant judgment given that it is based on the interpretation of the substance of the contractual arrangement. Where the conversion option has a fixed conversion rate, the financial liability, which represents the obligation to pay coupon interest on the convertible debentures in the future, is initially measured at its fair value and subsequently measured at amortized cost. The residual amount is accounted for as an equity instrument at issuance. Where the conversion option has a variable conversion rate, the conversion option is recognized as a derivative liability measured at fair value through profit and loss. The residual amount is recognized as a financial liability and subsequently measured at amortized cost. The determination of the fair value is also an area of significant judgment given that it is subject to various inputs, assumptions and estimates including: contractual future cash flows, discount rates, credit spreads and volatility. Transaction costs are apportioned to the debt liability and equity components in proportion to the allocation of proceeds.

All derivative instruments are measured at fair value including embedded derivatives contained within financial or non-financial contracts that are not closely related to the host contract. A derivative embedded in a hybrid contract, with a financial liability or non-financial host, is separated from the host and accounted for as a separate derivative if: the economic characteristics and risks are not closely related to the host; a separate instrument with the same terms as the embedded derivative would meet the definition of a derivative; and the hybrid contract is not measured at fair value through profit or loss.

The debt component is subsequently accounted for at amortized cost using the effective interest rate method. The embedded derivative is subsequently measured at fair value at each reporting date, with gains and losses in fair value recognized in profit or loss.

Transaction costs that relate to the issue of the convertible loan are allocated to the liability component and embedded derivative component in proportion to the allocation of the gross proceeds. Transaction costs relating to the embedded derivative liability component are included in the equity component and transaction costs relating to the financial liability component are included in the carrying amount of the liability component and are amortized over the expected life of the convertible loan using the effective interest method.

Earnings (Loss) per Share

Earnings (Loss) per share is computed by dividing net income (loss) attributable to equity holders of the Company by the weighted average number of common shares outstanding for the period. Diluted earnings per share reflect the potential dilution that could occur if additional common shares are assumed to be issued under securities that entitle their holders to obtain common shares in the future. For stock options and share purchase warrants, the number of additional shares for inclusion in diluted earnings per share calculations is determined when the exercise price is less than the average market price of the Company's common shares; the stock options and share purchase warrants are assumed to be exercised and the proceeds are used to repurchase common shares at the average market price for the period. The incremental number of common shares issued under stock options and repurchased from proceeds is included in the calculation of diluted earnings per share. The incremental number of common shares under restricted share units is included in the calculation of diluted earnings per share.

Notes to the Consolidated Financial Statements For the years ended December 31, 2023 and 2022

(In Canadian Dollars, unless otherwise noted)



2. Material Accounting Policy Information (cont'd)

Earnings (Loss) per Share (cont'd)

Common shares that could potentially dilute basic net loss and net loss per common share in the future that could be issued from the exercise of share options and warrants were not included in the computation of the diluted loss per common share for the years ended December 31, 2023 and 2022 because to do so would be anti-dilutive.

Financial Instruments

Financial instruments are accounted for in accordance with IFRS 9, "Financial Instruments: Classification and Measurement". A financial instrument is any contract that gives rise to a financial asset of one entity and a financial liability or equity instrument of another entity.

Financial assets

On initial recognition, financial assets are recognized at fair value and are subsequently classified and measured at: (i) amortized cost; (ii) fair value through other comprehensive income ("FVOCI"); or (iii) fair value through profit or loss ("FVTPL"). The classification of financial assets is generally based on the business model in which a financial asset is managed and its contractual cash flow characteristics. A financial asset is measured at fair value net of transaction costs that are directly attributable to its acquisition except for financial assets at FVTPL where transaction costs are expensed.

Financial assets classified and measured at amortized cost are those assets that are held within a business model whose objective is to hold financial assets in order to collect contractual cash flows, and the contractual terms of the financial asset give rise to cash flows that are solely payments of principal and interest ("SPPI"). Financial assets classified at amortized cost are measured using the effective interest method.

All financial assets not classified and measured at amortized cost or FVOCI are measured at FVTPL. On initial recognition of an equity instrument that is not held for trading, the Company may irrevocably elect to present subsequent changes in the investment's fair value in other comprehensive income.

The Company derecognizes financial assets only when the contractual rights to cash flows from the financial assets expire, or when it transfers the financial assets and substantially all of the associated risks and rewards of ownership to another entity.

The classification determines the method by which the financial assets are carried on the statement of financial position subsequent to inception and how changes in value are recorded. Cash and cash equivalents and Investments are measured at FVTPL. Receivables and accrued receivable are measured at amortized cost.

Impairment of financial assets

IFRS 9 uses the expected credit loss ("ECL") model. The credit loss model groups receivables based on similar credit risk characteristics and days past due in order to estimate bad debts. The ECL model applies to the Company's receivables.

An 'expected credit loss' impairment model applies which requires a loss allowance to be recognized based on expected credit losses. The estimated present value of future cash flows associated with the asset is determined and an impairment loss is recognized for the difference between this amount and the carrying amount as follows: the carrying amount of the asset is reduced to estimated present value of the future cash flows associated with the asset, discounted at the financial asset's original effective interest rate, either directly or through the use of an allowance account and the resulting loss is recognized in profit or loss for the period.

Notes to the Consolidated Financial Statements For the years ended December 31, 2023 and 2022

(In Canadian Dollars, unless otherwise noted)



2. Material Accounting Policy Information (cont'd)

Impairment of financial assets (cont'd)

In a subsequent period, if the amount of the impairment loss related to financial assets measured at amortized cost decreases, the previously recognized impairment loss is reversed through profit or loss to the extent that the carrying amount of the investment at the date the impairment is reversed does not exceed what the amortized cost would have been had the impairment not been recognized.

Financial liabilities

Financial liabilities are designated as either: (i) fair value through profit or loss; or (ii) other financial liabilities. All financial liabilities are classified and subsequently measured at amortized cost except for financial liabilities at FVTPL. The classification determines the method by which the financial liabilities are carried on the statement of financial position subsequent to inception and how changes in value are recorded.

Accounts payable, interest payable, and loan payable are classified under other financial liabilities and carried on the statement of financial position at amortized cost.

The Company derecognizes a financial liability when its contractual obligations are discharged or cancelled, or expire. The Company also derecognizes a financial liability when the terms of the liability are modified such that the terms and / or cash flows of the modified instrument are substantially different, in which case a new financial liability based on the modified terms is recognized at fair value.

Gains and losses on derecognition are generally recognized in profit or loss.

Investment in Associates

Associates are entities over which the Company exercises significant influence and that is neither a subsidiary nor an interest in a joint venture. Significant influence is the power to participate in the financial and operating policy decisions of the investee but without control or joint control over those policies. Investment in associates are accounted for using the equity method and are initially recognized at cost, adjusted to recognize the Company's share of earnings or losses, reduced by dividends received excluding financial assets that are not in-substance common shares and inclusive of transaction costs. When the Company holds marketable securities or derivative financial assets and subsequently obtains significant influence in that investee, the fair value of the financial instruments is reclassified to investments in associates at the deemed cost with cumulative unrealized fair value gains or losses in other comprehensive loss, if any, transferred to deficit. The consolidated financial statements include the Company's share of the investee's income, expense and equity movements. Where the Company transacts with its associates, unrealized profits or losses are eliminated to the extent of the Company's interest in the associate.

The Company assesses its equity investments for impairment if there is objective evidence of impairment as a result of one or more events that occurred after the initial recognition of the equity investment and that the event or events have an impact on the estimated future cash flow of the investment that can be reliably estimated. Objective evidence of impairment of equity investments includes:

- significant financial difficulty of the associated companies;
- becoming probable that the associated companies will enter bankruptcy or other financial reorganization; and
- national or local economic conditions that correlate with defaults of the associated companies.

Notes to the Consolidated Financial Statements For the years ended December 31, 2023 and 2022

(In Canadian Dollars, unless otherwise noted)



2. Material Accounting Policy Information (cont'd)

Investment in Associates (cont'd)

If the Company loses significant influence, the retained interest in the investment is measured at fair value. The resulting gain or loss is through the statement of loss and comprehensive loss which is determined based on the difference between book value of the equity investment and fair value on the conversion date.

Financial Assets at Fair Value Through Profit or Loss

All financial assets not classified as amortized cost, or designated as FVOCI, are measured at FVTPL.

Financial assets are classified as held for trading if acquired principally for the purpose of selling in the near future or if part of an identified portfolio of financial instruments that the Company manages together and has a recent actual pattern of short-term profit-making. Financial assets classified as FVTPL are measured at fair value, with changes in fair value recorded in Net income in the period they arise.

Leases

At inception of a contract, the Company assesses whether the contract is, or contains, a lease. A contract is, or contains, a lease if the contract conveys the right to control the use of an identified asset for a period of time in exchange for consideration.

The Company recognizes a lease liability and a right-of-use asset at the lease commencement date. The lease liability is initially measured as the present value of future lease payments discounted using the interest rate implicit in the lease or, if that rate cannot be readily determined, the Company's applicable incremental borrowing rate. The incremental borrowing rate is the rate which the Company would have to pay to borrow, over a similar term and with a similar security, the funds necessary to obtain an asset of similar value to the right-of-use asset in a similar economic environment.

Lease payments included in the measurement of the lease liability comprise the following:

- fixed payments, including in-substance fixed payments, less any lease incentives receivable;
- variable lease payments that depend on an index or a rate, initially measured using the index or rate as at the commencement date;
- amounts expected to be payable by the Company under residual value guarantees;
- the exercise price of a purchase option if the Company is reasonably certain to exercise that option; and
- payments of penalties for terminating the lease, if the Company expects to exercise an option to terminate the lease.

The lease liability is subsequently measured by:

- increasing the carrying amount to reflect interest on the lease liability;
- reducing the carrying amount to reflect the lease payments made; and
- remeasuring the carrying amount to reflect any reassessment or lease modifications.

The lease liability is remeasured when there is a change in future lease payments arising from a change in an index or rate, if there is a change in the Company's estimate of the amount expected to be payable under a residual value guarantee, or if the Company changes its assessment of whether it will exercise a purchase, extension or termination option.

Notes to the Consolidated Financial Statements For the years ended December 31, 2023 and 2022

(In Canadian Dollars, unless otherwise noted)



2. Material Accounting Policy Information (cont'd)

Leases (cont'd)

The right-of-use asset is initially measured at cost, which comprises the following:

- the amount of the initial measurement of the lease liability; any lease payments made at or before the commencement date, less any lease incentives received;
- · any initial direct costs incurred by the Company; and
- an estimate of costs to be incurred by the Company in dismantling and removing the underlying asset, restoring the site on which it is located or restoring the underlying asset to the condition required by the terms and conditions of the lease, unless those costs are incurred to produce inventories.

The right-of-use asset is subsequently measured at cost, less any accumulated depreciation and any accumulated impairment losses, and adjusted for any remeasurement of the lease liability. It is depreciated in accordance with the Company's accounting policy for property and equipment, from the commencement date to the earlier of the end of its useful life or the end of the lease term. Each lease payment is allocated between the lease liability and finance cost. The finance cost is charged to net earnings over the lease period so as to produce a constant periodic rate of interest on the remaining balance of the liability for each period. The right-of-use assets are presented as property and equipment and the lease liabilities are presented as loans on the consolidated statement of financial position.

The Company does not recognize right-of-use assets and lease liabilities for the short-term leases that have a lease term of 12 months or less.

Income Taxes

Income tax expense is comprised of current and deferred tax. Income tax is recognized in profit or loss, except to the extent that it relates to a business combination, or items recognized directly in equity or in other comprehensive income (loss).

Current tax expense represents the amount of income taxes payable, in respect of the taxable profit for the period, based on tax law that is enacted or substantially enacted at the reporting date, and is adjusted for changes in estimates of tax expense recognized in prior periods. A current tax liability or asset is recognized for income tax payable, or paid but recoverable in respect of all periods to date.

The Company uses the asset and liability method of accounting for income taxes. Accordingly, deferred tax assets and liabilities are recognized for the deferred tax consequences attributable to differences between the financial statement carrying amounts of assets and liabilities and their respective tax bases. Deferred tax assets and liabilities are measured using enacted or substantively enacted tax rates expected to apply to taxable income in the years when those temporary differences are expected to be recovered or settled and in the manner in which those temporary differences are expected to be recovered or settled through sale or continued use. In addition, the effect on deferred tax assets and liabilities of a change in tax rates is recognized in profit or loss in the period in which the enactment or substantive enactment takes place.

Notes to the Consolidated Financial Statements For the years ended December 31, 2023 and 2022

(In Canadian Dollars, unless otherwise noted)



2. Material Accounting Policy Information (cont'd)

Income Taxes (cont'd)

A deferred tax asset is recognized for unused tax losses, tax credits, and deductible temporary differences, to the extent that it is probable that future taxable income will be available to utilize such amounts. Deferred tax assets are reviewed at each reporting date and are adjusted to the extent that it is no longer probable that the related tax benefits will be realized.

Deferred tax assets and liabilities are offset when they relate to income taxes levied by the same taxation authority and the Company intends to settle its current tax assets and liabilities on a net basis.

Deferred tax is provided on temporary differences arising on investments in subsidiaries, except where the timing of the reversal of the temporary difference is controlled by the Company and it is probable that the temporary difference will not reverse in the foreseeable future.

Digital Currencies

The Company accounts for its digital currencies on hand at the end of a reporting period, if any, under IAS 38, Intangible Assets, as an intangible asset with an indefinite useful life initially measured at cost, deemed to be the fair value upon receipt, and subsequently measured under the revaluation model. Under the revaluation model, increases in the digital currencies' carrying amount is recognized in other comprehensive income and under accumulated other comprehensive income in equity, while decreases are recorded in the consolidated statements of loss and comprehensive loss. However, increases are recognized in profit or loss to the extent that it reverses a revaluation decrease of digital currencies previously recognized in profit or loss. There is no recycling of gains from other comprehensive income in the consolidated statements of loss and comprehensive loss, except to the extent that an increase in fair value reverses a previous decrease in fair value that has been recorded in the consolidated statements of loss and comprehensive loss, that increase is recorded in the consolidated statements of loss and comprehensive loss. The fair value of digital currencies on hand at the end of the reporting period is calculated as the quantity of digital currencies on hand multiplied by the price quoted on Coin Metrics as at the reporting date. Any difference between the fair value of the digital currencies recorded upon receipt from mining activities and the actual realized price upon disposal are recorded as gain or loss on sale of digital currencies.

The Company has continued to classify digital currencies on hand at the end of a period as current asset as management has determined that cryptocurrency markets have sufficient liquidity to allow conversion within the Company's normal operating cycle.

The Company values its Bitcoin based on the price quoted on Coin Metrics which is an average of quoted rates from various cryptocurrency exchanges. Coin Metrics data is derived from real-time (block-by-block) market price with over 400 metrics for over 100 assets and it has data feed of aggregate network data metrics for all of the top cryptocurrency assets. Management considers this fair value to be a level 2 input under IFRS 13 fair value measurement fair value hierarchy as the price on this source represents the average quoted prices on multiple digital currency exchanges.

Notes to the Consolidated Financial Statements For the years ended December 31, 2023 and 2022

(In Canadian Dollars, unless otherwise noted)



2. Material Accounting Policy Information (cont'd)

Business Combination

Business combinations are accounted for using the acquisition method. The cost of an acquisition is measured as the aggregate of the consideration transferred which is measured at acquisition date at fair value, and the amount of any non-controlling interests in the acquiree. For each business combination, the Company elects whether to measure the non-controlling interests in the acquiree at fair value or at the proportionate share of the acquiree's identifiable net assets. Acquisition-related costs are expensed as incurred and included in general and administrative expenses.

The Company determines that it has acquired a business when the acquired set of activities and assets include an input and a substantive process that together significantly contribute to the ability to create outputs. Goodwill is initially measured at cost (being the excess of the aggregate of the consideration transferred and the amount recognized for non-controlling interests and any previous interest held over the net identifiable assets acquired and liability assumed).

After initial recognition, goodwill is measured at cost less any accumulated impairment losses. For the purpose of impairment testing, goodwill acquired in a business combination is, from the acquisition date, allocated to each of the Company's cash-generating units (CGUs) or group of CGUs that are expected to benefit from the combination, irrespective of whether other assets or liabilities of the acquiree are assigned to those units

New and Future Accounting Pronouncements

Newly adopted accounting standards

Amendments to IAS 12

On January 1, 2023, the Company adopted the amendments to IAS 12 "comprehensive balance sheet method" of accounting for income taxes which recognizes both the current tax consequences of transactions and events and the future tax consequences of the future recovery or settlement of the carrying amount of an entity's assets and liabilities. Differences between the carrying amount and tax base of assets and liabilities, and carried forward tax losses and credits, are recognized, with limited exceptions, as deferred tax liabilities or deferred tax assets, with the latter also being subject to a 'probable profits' test. There was not a material impact to the Company's financial statements.

Amendments to IAS 8 – definition of accounting estimates

On January 1, 2023, the Company adopted the amendments to IAS 8 – accounting policies, changes in accounting estimates and errors. The amendments to IAS 8 is applied in selecting and applying accounting policies, accounting for changes in estimates and reflecting corrections of prior period errors. The standard requires compliance with any specific IFRS applying to a transaction, event or condition, and provides guidance on developing accounting policies for other items that result in relevant and reliable information. Changes in accounting policies and corrections of errors are generally retrospectively accounted for, whereas changes in accounting estimates are generally accounted for on a prospective basis. There was not a material impact to the Company's financial statements.

Notes to the Consolidated Financial Statements For the years ended December 31, 2023 and 2022

(In Canadian Dollars, unless otherwise noted)



2. Material Accounting Policy Information (cont'd)

New and Future Accounting Pronouncements (cont'd)

Future accounting pronouncements not yet effective and that have not been adopted early

Certain new standards, interpretations, amendments and improvements to existing standards were issued by the IASB or IFRS Interpretations Committee ("IFRIC") that are not yet effective. The standards and amendments issued that are applicable to the Company are as follows:

Amendments to IAS 1 – classification of liabilities as current or non-current

The amendments to IAS 1 affect only the presentation of liabilities as current or non-current in the statement of financial position and not the amount or timing of recognition of any asset, liability, income or expenses, or the information disclosed about those items. The amendments clarify that the classification of liabilities as current or non-current is based on rights that are in existence at the end of the reporting period, specify that classification is unaffected by expectations about whether an entity will exercise its right to defer settlement of a liability, explain that rights are in existence if covenants are complied with at the end of the reporting period, and introduce a definition of 'settlement' to make clear that settlement refers to the transfer to the counterparty of cash, equity instruments, other assets or services. The amendments are applied retrospectively for annual periods beginning on or after 1 January 2024, with early application permitted. No significant impact to the Company's consolidated financial statements is expected.

<u>IFRS S1 General requirements for disclosure of sustainability-related financial information and IFRS S2</u> Climate-related disclosures

On June 26, 2023, the International Sustainability Standards Board ("ISSB") issued its first two standards, IFRS S1 General Requirements for Disclosure of Sustainability-related Financial Information ("IFRS S1") and IFRS S2 Climate-related Disclosures ("IFRS S2"). IFRS S1 sets out general requirements for the disclosure of material information about sustainability-related financial risks and opportunities and other general reporting requirements. IFRS S2 sets out disclosure requirements that are specific to climate-related matters. These standards were developed in response to requests from primary users of general-purpose financial reporting for more consistent, complete, comparable and verifiable sustainability-related financial information to enable them to assess an entity's enterprise value. The standards will require disclosure of information about an entity's impacts and dependencies on people, the planet and the economy to meet the needs of primary users of general-purpose financial information.

3. Investment in Associates

On May 5, 2022, the Company entered into a non-arm's length share exchange agreement whereby the Company's shares in The Good Shepherd Land and Livestock Company Limited were sold to Silvermoon Inc. in exchange for 35,000,000 common shares in Silvermoon Inc. (the "Silvermoon Stake"). The Silvermoon Stake represents 23% of the issued and outstanding common shares of Silvermoon Inc. The Company realized a gain of \$784,233 as a result of the transfer of the net assets at fair value to Silvermoon.

Notes to the Consolidated Financial Statements For the years ended December 31, 2023 and 2022





3. Investment in Associates (cont'd)

	\$
Fair value of net assets:	
Cash	457,567
Receivables	5,615
Biological assets	<u>-</u>
Property and equipment	2,633,465
Intangible assets	-
Accounts payable and accrued liabilities	(14,987)
Loan payable	(67,532)
	3,014,128

As at December 31, 2022, the Company had a 23% equity interest in Silvermoon. The Company accounted for its investment in Silvermoon on an equity basis.

As at December 31, 2023, the Company's equity interest in Silvermoon has decreased to 21.6% of the issued and outstanding common shares of Silvermoon due to the issuance of additional shares by Silvermoon. On May 1, 2023, management is of the position that the Company no longer has significant influence over Silvermoon. While significant influence is presumed to exist for investments of 20% or more of the investee's outstanding voting stock, there were several predominant contrary evidence including no board representation in Silvermoon and no access to Silvermoon's financial records as Silvermoon is a private company. Consequently, the Company has ceased equity accounting for its investment in Silvermoon and now accounts for the Silvermoon common shares as investments (Note 4). At the time significant influence was lost, the fair value of the investment approximates its book value. As such, no gain or loss was recognized in the statement of loss and comprehensive loss.

Upon the reclassification from equity investment to investments, the investment in the private company is classified as FVTPL and is recorded at fair value using unobservable inputs and are therefore classified as level 3 within the fair value hierarchy. For the year ended December 31, 2023, the fair value of the investment was \$1,270,000 resulting in an unrealized loss of \$1,744,128. See Note 4 below.

4. Investments

On November 12, 2021, the Company subscribed for limited liability company interests in Low Time Preference Fund II, LLC, for a total value of \$312,925 (US\$250,000). The investment in the private company is classified as FVTPL and are recorded at fair value using unobservable inputs and are therefore classified as level 3 within the fair value hierarchy.

Initial valuation is based on the acquisition cost. Subsequent valuations reflect asset appraisals, as well as market transaction data, such as financing rounds. The Company's holdings in private companies are generally valued utilizing net asset values.

Notes to the Consolidated Financial Statements For the years ended December 31, 2023 and 2022

(In Canadian Dollars, unless otherwise noted)



4. Investments (cont'd)

	December 31, 2023	December 31, 2022
	· · · · · · · · · · · · · · · · · · ·	
Low Time Preference Fund II, LLC	\$ 312,925	\$ 312,925
(cost base \$312,925)		
Unrealized gain	72,209	-
Fair value of Low Time Preference Fund II,	385,134	312,925
LLC		
Silvermoon Inc.	3,014,128	-
(cost base \$3,014,128)		
Unrealized loss	(1,744,128)	-
Fair value of Silvermoon Inc.	1,270,000	-
Total	\$ 1,655,134	\$ 312,925

5. Digital Currencies and Revenue

For the year ended December 31, 2023, the Company recorded revenue of \$10,924,611 (December 31, 2022 - \$8,809,104).

Mining Revenue

Digital currencies are recorded at their fair value on the date they are received as revenues and are revalued to their current market value at each reporting date. Fair value is determined by using the daily price of Bitcoin from Coin Metrics.

	Units	Amount
Bitcoin balance as at December 31, 2021	169.25	\$ 9,924,292
Revenue from bitcoin mined	246.85	8,809,104
Bitcoin received as part of asset purchase	5.41	304,385
Transaction fees	(2.14)	(102,472)
Bitcoin paid for fees and services	(36.26)	(1,415,832)
Bitcoin sold	(381.35)	(14,270,677)
Revaluation and loss from sale of bitcoin	-	(3,209,301)
Bitcoin balance as at December 31, 2022	1.76	39,499
Revenue from bitcoin mined	279.21	10,924,611
Bitcoin paid for fees and services	(21.28)	(883,085)
Bitcoin received from sale of coupons and credits (Note 6)	4.80	185,313
Bitcoin sold	(231.58)	(8,239,476)
Gain on sale of bitcoin	-	72,756
Revaluation surplus	-	140,686
Translation adjustment	-	(26,831)
Bitcoin balance as at December 31, 2023	32.91	\$ 1,840,251

Kentucky and Tennessee Facilities

On May 23, 2022, the Company entered into a hosting agreement (the "May Hosting Agreement") under which the Company has deployed certain bitcoin mining machines at various data centers in Kentucky and Tennessee that are owned and managed by a third-party operator (together, the "Kentucky and Tennessee Facilities"). Under the May Hosting Agreement, which lasts for an initial term of 12 months, the Company pays a fixed rate of five and one-half cents (US\$0.055) per kilowatt hour, plus ten percent (10%) of gross bitcoin revenue produced by the hosted machines. On June 20, 2023, the Company renewed its hosting

Notes to the Consolidated Financial Statements For the years ended December 31, 2023 and 2022

(In Canadian Dollars, unless otherwise noted)



5. Digital Currencies and Revenue (cont'd)

agreement for another 12-month term beginning on July 1, 2023 ("Renewed Agreement"). Under the terms of the Renewed Agreement, the Company will pay a fixed rate of US\$72.50 per megawatt hour for electricity and hosting services of 1,129 Bitmain Antminer S19 J Pro machines. The Company reserves the option to underclock its machines at its discretion, reducing its power consumption and increasing margins.

On September 28, 2022, the Company entered into a hosting agreement (the "September Hosting Agreement") under which it has deployed 372 miners from its May batch of Bitmain Antminer S19J Pro machines at a third-party data center in Tennessee. Under the terms of the September Hosting Agreement, which lasts for an initial term of 12 months, the Company will pay a fixed rate of seven cents (US\$0.07) per kilowatt hour, plus five percent (5%) of gross bitcoin revenue produced by the hosted machines. On December 8, 2022, the September Hosting Agreement was amended to allow the Company to reduce the power draw to improve machine efficiency for the 372 miners deployed ("Underclock"). The revenue share was increased from 5% to 15%. The result from Underclocking of the miners is the optimization and increase in margin from the operation. In October 2023, the Company has extended the term of the agreement until December 31, 2023, and thereafter on a month-to-month basis. Additionally, effective January 1, 2024, the hosting rate for these machines will change to a fixed rate of US\$70.00 per megawatt hour plus five percent (5%) of gross bitcoin revenue produced by the machines. No other material terms of the original hosting agreement were modified.

On January 23, 2023, the Company entered into a hosting agreement under which it will deploy 150 Bitmain Antminer S19 XP machines, at a third-party data center in Tennessee. Under the terms of the hosting agreement, which lasts for an initial term of 12 months, the Company will pay a fixed rate of US\$0.07 per kilowatt hour, plus 10% of gross bitcoin revenue produced by the hosted machines. In November 2023, the Company has extended the term of the agreement until April 30, 2024.

On February 3, 2023, the Company entered into a hosting agreement under which it will deploy the last of its new machines at a third-party data center in Kentucky. Under the terms of the hosting agreement, which lasts for an initial term of 12 months, the Company will pay a fixed rate of US\$0.07 per kilowatt hour, plus 10% of gross bitcoin revenue produced by the hosted machines. In October 2023, the Company consolidated the machines it had hosted at a third-party data center in Kentucky at an existing hosting partner's data center in Tennessee. Under the consolidation, the Company relocated some of its Bitmain Antminer S19J Pro and Bitmain Antminer S19 XP machines from the Kentucky data center to the Tennessee data center. The Company modified the term of the agreements, which were due to expire in the first and second fiscal quarters 2024, for 595 S19J Pro machines such that beginning on January 1, 2024, the term will renew automatically on a month-to-month basis, unless either the data center operator or the Company provides notice of its intent to terminate the agreement after following month. Additionally, effective January 1, 2024, the hosting rate for these machines will change to a fixed rate of US\$70.00 per megawatt hour plus five percent (5%) of gross bitcoin revenue produced by the machines. No other material terms of the original hosting agreements were modified.

Notes to the Consolidated Financial Statements For the years ended December 31, 2023 and 2022

(In Canadian Dollars, unless otherwise noted)



5. Digital Currencies and Revenue (cont'd)

Country Kennels - New Washington Facility

On January 29, 2023, the Company entered into an agreement to lease a 2.5-megawatt bitcoin mining facility in Washington State. Under the lease agreement, which lasts for an initial term of 24 months, the Company will make lease payments of US\$108,000 per month, a rate equivalent to US\$0.06 per kilowatt hour, including all electricity costs. The Company also received a right of first opportunity ("ROFO") to purchase the 2.5-megawatt facility and several adjacent facilities on the same premises, which together total 10 megawatts of bitcoin mining capacity. The ROFO expires upon termination or expiration of the lease agreement. Additionally, on January 29, 2023, the Company entered into an operating agreement with a third-party service provider under which the service provider will manage the Company's bitcoin mining machines at the leased facility in exchange for 10% of the gross revenue produced by the Company's machines at the leased facility. The operating agreement lasts for an initial term of 24 months.

North Dakota Facilities

On March 29, 2021, and later amended on April 27, 2022 and September 26, 2022, the Company entered into a master license and services agreement with Great American Mining ("GAM"). The Company purchased 12 bitcoin mining containers from GAM and outfitted them with its own bitcoin mining machines. These 12 bitcoin mining containers outfitted with bitcoin mining machines were deployed at a site in North Dakota (the "North Dakota Facilities"), where they operated using flared natural gas as a power source. The Company paid to purchase the gas and lease the generators and remitted a portion of the mined bitcoin to GAM in the form of a revenue share.

In September 2022, the Company concluded its partnership with GAM, retiring the last of its machines and containers at the North Dakota Facilities. The Company tendered four of its twelve containers from the North Dakota site to GAM in exchange for waived power and generator expenses at the conclusion of the partnership. As a result, the Company realized a loss on debt settlement of \$39,136 for the year ended December 31, 2022. As at December 31, 2022, the bitcoin mining machines and containers in connection with GAM have been written down (Note 9).

Texas 360 Mining (Off-grid)

On May 31, 2023, the Company entered into a strategic partnership with 360 Mining, Inc. ("360 Mining") with a 12 months initial term. The Company will deploy mobile data centers and bitcoin mining machines at 360 Mining's off-grid location in Texas, with 360 Mining providing natural gas and power generation infrastructure to supply continuous electricity to the Company's bitcoin mining infrastructure. The Company will pay 360 Mining an effective rate of US\$55.00 per megawatt hour for power consumed, plus 10% of gross bitcoin mined at the site. The parties also reserve the option to abstain from mining bitcoin to sell the natural gas to market in the event it is economically advantageous to do so. The partnership gives Cathedra the rights to 2.0 megawatts of power capacity, with an initial deployment of 0.3 megawatts.

Notes to the Consolidated Financial Statements For the years ended December 31, 2023 and 2022

(In Canadian Dollars, unless otherwise noted)



6. Accrued Receivable

The Company received credits and coupons in connection with its Bitmain Antminers purchases during the year ended December 31, 2021 (see Note 8). In December 2022, the Company entered into a series of agreements with various parties to sell certain credits and coupons which it had received from Bitmain for cash. Under these credits and coupons sales, the Company has recorded an accrued receivable of \$1,240,733 which has been subsequently collected and deposited into the Company's bank account and bitcoin. The Company has also sold additional credits and coupons received during the year for total proceeds of \$264,362.

As these credits and coupons relate to the Bitmain Antminer purchases, the Company recognizes the sale of these credits and coupons as a reduction to the cost of mining equipment purchased from Bitmain. The Company does not recognize any credits and coupons in its statement of financial position unless the Company can reasonably assure that these credits and coupons can be sold and that cash will be collected.

7. Deposits

As of December 31, 2023, the Company has a total deposit balance consisting of current and long term portions of \$1,725,333 (December 31, 2022 – \$3,597,023).

	December 31, 2023	December 31, 2022
	Total (\$)	Total (\$)
Utility deposit	220,440	105,643
Rent and damage deposit, Washington Mine	531,950	105,914
Warehouse, New Hampshire	3,902	3,995
Kentucky and Tennessee mine	518,094	530,551
Tennessee mine	386,039	167,465
360 Mining	64,908	-
Mining equipment	-	2,683,455
	1,725,333	3,597,023

	Total (\$)
Balance at December 31, 2021	18,948,825
Additions	11,464,237
Transfer to property and equipment	(22,937,060)
Impairment	(3,878,979)
Balance at December 31, 2022	3,597,023
Additions	844,405
Transfer to property and equipment (Note 8)	(2,683,455)
Translation adjustment	32,640
Balance at December 31, 2023	1,725,333

Notes to the Consolidated Financial Statements For the years ended December 31, 2023 and 2022

(In Canadian Dollars, unless otherwise noted)



8. Property and Equipment

	Land (\$)	Livestock Equipment (\$)	Facility Asset (\$)	Minining Equipment (\$)	Mining Equipment (not-available for use) (\$)	Equipment under production (\$)	Office Equipment (\$)	Total (\$)
Cost								
Balance, December 31, 2021	1,719,900	199.069	5,100,415	13,693,503	929,414	178,896	8,176	21,829,373
Additions	-	6,000	280,262	17,938,683	4,820,507	2,280,055	-	25,325,507
Disposition from share exchange agreement	(1,590,897)	(190,137)		-	-	-,,	_	(1,781,034)
Disposal	-	-	(531,428)	_	_	_	_	(531,428)
Translation adjustment	(129,003)	(14,932)	(185,497)	2.409.218	47.128	120.027	_	2.246.941
Balance, December 31, 2022	-	-	4,663,752	34,041,404	5,797,049	2,578,978	8,176	47,089,359
Additions	-	_	378,515	8,583,585	(5,889,053)	(339,410)	· -	2,733,637
Translation adjustment	-	_	(111,160)	(994,175)	92,004	(60,442)	_	(1,073,773)
Balance, December 31, 2023	-	-	4,931,107	41,630,814	•	2,179,126	8,176	48,749,223
Accumulated depreciation Balance, December 31, 2021		15,851	839,285	2,252,201			6,503	3,113,840
Additions	-	9.629	839,285 914,362		-	-	6,503	
Disposition from share exchange agreement	-	(23,436)	914,302	6,651,573	-	-	000	7,576,172 (23,436)
Disposal	-	(23,430)	(133,595)	-	-	-	-	(133,595)
Write-down of mining equipment	-	_	1,108,235	17,987,786	3,244,639	-	-	22,340,660
Translation adjustment	_	(2,044)	94,203	410,295	5,244,059	_	_	502,454
Balance, December 31, 2022	-	(2,044)	2,822,490	27,301,855	3,244,639	-	7,111	33,376,095
Additions	_	_	621.521	8,185,791	(3,244,639)	_	608	5.563.281
Translation adjustment	_	_	(78,704)	(809,920)	(0,244,000)	_	-	(888,624)
Balance, December 31, 2023	-	-	3,365,307	34,677,726	-	-	7,719	38,050,752
Carrying amount								
Balance, December 31, 2022	-	-	1,841,262	6,739,549	2,552,410	2,578,978	1,065	13,713,264
Balance, December 31, 2023		-	1,565,800	6,953,088		2,179,126	457	10,698,471

Depreciation expense of \$6,524,593 of which \$5,563,281 (2022 - \$7,576,172) is from property and equipment, \$961,312 (2022 - \$143,343) is from right of use assets (Note 10) and \$nil (2022 - \$9,629) is recognized in discontinued operations.

Notes to the Consolidated Financial Statements Year ended December 31, 2023 and 2022

(In Canadian Dollars, unless otherwise noted)



8. Property and Equipment (cont'd)

During the year ended December 31, 2023, management made an assessment for any indicators of impairment both external and internal indicators. Management evaluated external indicators including the increase in bitcoin price from \$22,414 at December 31, 2022 to \$55,918 at December 31, 2023 and the Company's market capitalization. Management has also evaluated internal indicators including the Company's ability to underclock its mining equipment to improve its mining margin and any technological changes to evaluate evidence of obsolescence. Based on the assessment of internal and external indicators of impairment, management did not note any indicators of impairment regarding its CGUs.

As at December 31, 2022, the Company identified asset impairment indicators related to a decline in bitcoin price, increase in the difficulty and costs of cryptocurrency mining and increase in market interest rates which negatively impacted the Company's discount rate. Considering these impairment indicators, and in accordance with the Company's accounting policies, management evaluated the value in use of each of the impaired CGU using discounted cash flow models to assess recoverable amount as the higher of fair value less cost to sell and value in use. Based on this work, the Company determined that its North Dakota, Washington, Kentucky and Tennessee and Harriman operations were impaired as their recoverable amount was less than carrying amount. For all impaired CGUs, fair value less costs to sell was determined to be higher than value in use, and below carrying amount, therefore management took this basis as recoverable amount when recognizing impairment. When allocating an impairment loss to an individual asset within the CGU, the carrying amount of such an asset is not reduced below its fair value less costs to sell. Value in use recoverable amounts were calculated using discounted cash flow models with the pretax discount rates between 20% to 23%.

As at December 31, 2022, recoverable amounts for the impaired CGUs determined through value in use were as follows:

As at December 31, 2022	Recoverable amount (\$)
Cash Generating Units	
North Dakota	2,863,900
Washington	1,794,172
Kentucky and Tennessee	2,106,371
Harriman	1,551,756
Compass	21,400
Rover inventory	2,578,979
Undeployed miners	2,795,621
Head office	1,065
	13,713,264

Notes to the Consolidated Financial Statements For the years ended December 31, 2023 and 2022

(In Canadian Dollars, unless otherwise noted)



8. Property and Equipment (cont'd)

To reduce the carrying amount of the impaired CGUs to their recoverable amount, the following impairments were recorded in profit or loss for the year ended December 31, 2022:

As at December 31, 2022	Impairment amount (\$)		
Cash Generating Units			
North Dakota	6,564,372		
Washington	4,561,216		
Kentucky and Tennessee	6,004,388		
Harriman	3,052,050		
Compass	145,139		
Rover inventory	-		
Undeployed miners	2,013,495		
Head office	-		
	22,340,660		
Right of use asset (Note 10)	441,175		
Deposits (Note 8)	3,878,979		
Total	26,660,814		

The right of use asset is part of the Washington CGU as it relates to the lease of the facility in Washington.

Critical assumptions used in the value in use calculations as at December 31, 2022 were as follows:

As at December 31, 2022	Amount
Assumptions	
Difficulty growth rate	3.0%
Bitcoin price growth rate, per month	3.6%
Tax rate	21.0% to 27.5%
Pre-tax discount rate	20.0% to 23.0%

The most sensitive inputs to the impairment calculations were difficulty growth rate, bitcoin price growth rate and pre-tax discount rate. Any decrease in difficulty growth rate and bitcoin price growth rate or increase in discount rate would not change the impairment because to do so would impair the remaining assets within these CGUs below their fair value.

The Company leases its Washington facility under finance agreement and the carrying amount of \$441,175 is written off for the year ended December 31, 2022.

During the year ended December 31, 2022, the Company has completed a non-arm's length asset purchase agreement for the purchase of five Bitmain S17 Miners with the CEO and COO.

	\$
Consideration paid for shares issued (1,000,000 shares with a fair value of \$0.455 per common share)	455,000
Fair value of net assets:	
Equipment	253,532
Bitcoin	304,385
	557,917
Gain on purchase of equipment	102,917

Notes to the Consolidated Financial Statements For the years ended December 31, 2023 and 2022

(In Canadian Dollars, unless otherwise noted)



9. Right-of-use asset and lease liability

On December 15, 2020, the Company extended its lease for its Washington Mine for an additional five years. Depreciation of right-of-use assets is calculated using the straight-line method over the remaining lease term.

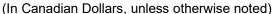
On January 29, 2023, the Company entered into an agreement to lease a 2.5-megawatt bitcoin mining facility in Washington State. Under the lease agreement, which lasts for an initial term of 24 months, the Company will make lease payments of US\$108,000 (approximately \$145,000) per month, a rate equivalent to US\$0.06 per kilowatt hour, including all electricity costs, which was reduced to US\$103,680 as the site's capacity was under 2.5 megawatt upon deployment. The Company also received a right of first opportunity ("ROFO") to purchase the 2.5-megawatt facility and several adjacent facilities on the same premises, which together total 10 megawatts of bitcoin mining capacity. The ROFO expires upon termination or expiration of the lease agreement. The lease commenced in April 2023.

Right-of-use asset	Washi	ngton Facility	Country Kennels	Total
Cost	TTUOTIII	ington i donity	Country Rominole	- Total
Balance, December 31, 2021	\$	697,971	\$ -	\$ 697,971
Translation adjustment		47,677	-	47,677
Balance, December 31, 2022		745,648	-	745,648
Additions		-	2,724,228	2,724,228
Translation adjustment		(17,507)	(53,314)	(70,821)
Balance, December 31, 2023	\$	728,141	\$ 2,670,914	\$ 3,399,055
				_
Depreciation				
Balance, December 31, 2021	\$	145,410	\$ -	\$ 145,410
Additions		143,343	-	143,343
Impairment		441,175	-	441,175
Translation adjustment		15,720	-	15,720
Balance, December 31, 2022		745,648	-	745,648
Additions		-	961,312	961,312
Translation adjustment		(17,508)	(18,573)	(36,081)
Balance, December 31, 2023	\$	728,140	\$ 942,739	\$ 1,670,879
Net book value				
Balance, December 31, 2022	\$	-	\$ -	\$ -
Balance, December 31, 2023	\$	1	\$ 1,728,175	\$ 1,728,176

Depreciation expense of \$961,312 (2022 - \$143,343) is included in cost of revenue. The right of use asset is part of the Washington CGU, as a result, the Company has written off \$441,175 during the year ended December 31, 2022.

The present value of future lease payments was measured using an incremental borrowing rate of 8% per annum.

Notes to the Consolidated Financial Statements For the years ended December 31, 2023 and 2022





9. Right-of-use asset and lease liability (cont'd)

Lease liability	Washii	ngton Facility	Country Kennels	Total
Balance, December 31, 2022	\$	478,108	\$ - \$	478,108
Additions		-	2,724,228	2,724,228
Interest expense on lease liability		32,731	359,886	392,617
Payments on lease liability		(181,373)	(1,184,512)	(1,365,885)
Translation adjustment		(8,255)	(37,206)	(45,461)
Balance, December 31, 2023		321,211	1,862,396	2,183,607
Less: Current portion		157,762	1,396,476	1,554,238
Balance, December 31, 2023	\$	163,449	\$ 465,920 \$	629,369

Lease liability	Washi	ngton Facility	Country Kenne	els	Total
Balance, December 31, 2021	\$	576,472	\$ -	\$	576,472
Interest expense on lease liability		42,491	-		42,491
Payments on lease liability		(129,338)	-		(129,338)
Translation adjustment		(11,517)	-		(11,517)
Balance, December 31, 2022		478,108	-		478,108
Less: Current portion		149,174	-		149,174
Balance, December 31, 2022	\$	328,934	\$ -	\$	328,934

At December 31, 2023, the Company is committed to minimum lease payments as follows:

Maturity analysis	Washii	ngton Facility	Country Kennels	Total
Less than one year	\$	177,757	\$ 1,645,526	\$ 1,823,283
One to three years		170,351	483,901	654,252
Three to five years		-	-	-
Total undiscounted lease liabilities		348,108	2,129,427	2,477,535
Amount representing implicit interest		(26,897)	(267,031)	(293,928)
Lease liability	\$	321,211	\$ 1,862,396	\$ 2,183,607

10. Accounts payable and accrued liabilities

	December 31, 2023		December 31, 2022		
Accounts payable Accrued liabilities Due to related parties (Note 15)	\$	323,026 1,866,927 12.849	\$	528,899 1,775,013 10,666	
(/ / / / / / / / / / / / / /	\$	2,177,104	\$	2,314,578	

11. Decommissioning liability

The decommissioning liability relates to the expected present value of costs of restoring the Company's lease in Washington as well as its hosting facilities to their original state. The provision for decommissioning is estimated based on the current market costs. Actual decommissioning costs will ultimately depend upon future market prices for decommissioning work required, which will reflect market conditions at the relevant time.

Notes to the Consolidated Financial Statements For the years ended December 31, 2023 and 2022

(In Canadian Dollars, unless otherwise noted)



12. Convertible loan

On October 20, 2021, the Company completed its non-brokered private placement of 20,000 of 3.5% senior secured convertible debenture units (the "Convertible Debenture Units"), for aggregate gross proceeds of \$20,000,000, due 36 months following the date of issuance ("Convertible Loan"). On November 11, 2021, the Company completed an additional 5,000 Convertible Units, for aggregate gross proceeds of \$5,000,000 Convertible Loan. The Company incurred total transaction cost of \$163,610. As at December 31, 2023, the interest payable is \$nil (December 31, 2022 - \$nil).

Each Convertible Debenture Unit consists of (i) \$1,000 principal amount of senior secured convertible debenture of the Company (each, a "Debenture"); and (ii) 641 common share purchase warrants of the Company (each, a "Warrant"), with each Warrant exercisable for one common share of the Company (a "Common Share"). Each Warrant shall entitle the holder to acquire one Common Share (a "Warrant Share") at an exercise price of \$0.95 per Warrant Share for a period of 60 months from the date of issuance. Upon the Offering being fully subscribed, there would be \$25,000,000 principal of Debentures outstanding convertible for approximately 32,051,282 Common Shares, and approximately 16,025,000 Warrants exercisable for 16,025,000 Common Shares. Interest will be payable quarterly.

The Company allocated the proceeds of \$25,000,000 first to liability component for \$18,155,564, with the residual value to the equity component for \$6,844,436.

On April 6, 2023, the Company entered into a debt settlement agreement and settled \$2,500,000 of the outstanding principal by issuing 18,518,518 common shares of the Company, realizing a gain on settlement of debt of \$277,778.

On November 20, 2023, the Company entered into a debt settlement agreement and paid \$2,000,000 to retire \$3,333,333 of the outstanding principal, realizing a gain on settlement of debt of \$1,333,334. Additionally, the Company settled \$10,743,329 of the outstanding principal by issuing 96,439,227 common shares of the Company, realizing a gain on settlement of debt of \$3,871,154. In connection with the transaction, the debenture holders have also agreed to extend the maturity date of any remaining debentures following the repayment and settlement by one year, to November 11, 2025.

Liability Component

	Total
Balance, December 31, 2021	\$ 18,349,701
Interest expense	(830,298)
Accretion expense	2,714,805
Repayment of loan	(2,038,044)
Balance, December 31, 2022	\$ 18,196,163
Interest expense	(693,555)
Accretion expense	2,537,382
Repayment of loan	(12,100,286)
Modification	(2,771,747)
Balance, December 31, 2023	\$ 5,167,957

Notes to the Consolidated Financial Statements For the years ended December 31, 2023 and 2022





12. Convertible loan (cont'd)

Equity Component

	Total
Balance, December 31, 2021	\$ 6,799,640
Repayment of loan	(566, 276)
Balance, December 31, 2022	\$ 6,233,364
Repayment of loan	(4,561,667)
Modification	(1,094,487)
Balance, December 31, 2023	\$ 577,210

Realized Gain on Settlement of Debt

Date of Settlement	Amount Settled (\$)	Gain on Settlement (\$)
April 6, 2023	2,500,000	277,778
November 20, 2023	3,333,333	1,333,334
November 20, 2023	10,743,329	3,871,154
	_	5,482,266

13. Share Capital

a. Authorized

Unlimited number of common shares without par value

b. Issued and outstanding

On April 6, 2023, the Company issued 18,518,518 common shares of the Company to settle \$2,500,000 of the convertible loan (Note 12).

On December 13, 2023, the Company issued 114,957,745 common shares of the Company to settled \$12,143,923 of the convertible loan (Note 11).

During the year ended December 31, 2023, the Company issued nil (December 31, 2022 – 1,900,000) common shares for stock options exercised for total proceeds of \$nil (December 31, 2022 - \$272,500).

During the year ended December 31, 2023, the Company issued 2,539,591 (December 31, 2022 – 3,492,347) common shares for RSUs exercised.

On May 20, 2022, the Company completed its first tranche of non-brokered private placement offering (the "Offering") issuing 17,916,667 units ("Units") at a purchase price of \$0.36 per Unit, for gross proceeds of approximately \$6,450,000. The Company incurred share issuance cost of \$54,570. Each Unit consists of one common share of the Company (a "Unit Share") and three-quarters of one common share purchase warrant (each whole warrant, a "Warrant"). Each Warrant entitles the holder thereof to acquire one common share (a "Warrant Share") for a period of five years following the closing date. A total of up to 13,437,500 Warrants underly the Units with the following exercise prices per Warrant Share:

Notes to the Consolidated Financial Statements For the years ended December 31, 2023 and 2022

(In Canadian Dollars, unless otherwise noted)



13. Share Capital (cont'd)

- 2,687,500 Warrants at an exercise price of \$0.54 per Warrant Share
- 2,687,500 Warrants at an exercise price of \$0.79 per Warrant Share
- 2,687,500 Warrants at an exercise price of \$1.04 per Warrant Share
- 2,687,500 Warrants at an exercise price of \$1.29 per Warrant Share
- 2,687,500 Warrants at an exercise price of \$1.54 per Warrant Share

On June 9, 2022, the Company completed its final tranche of non-brokered private placement offering (the "Offering") issuing 8,000,000 units ("Units") at a purchase price of \$0.36 per Unit, for gross proceeds of approximately \$2,880,000. Each Unit consists of one common share of the Company (a "Unit Share") and three-quarters of one common share purchase warrant (each whole warrant, a "Warrant"). Each Warrant entitles the holder thereof to acquire one common share (a "Warrant Share") for a period of five years following the closing date. A total of up to 6,000,000 Warrants underly the Units with the following exercise prices per Warrant Share:

- 1,200,000 Warrants at an exercise price of \$0.54 per Warrant Share
- 1,200,000 Warrants at an exercise price of \$0.79 per Warrant Share
- 1,200,000 Warrants at an exercise price of \$1.04 per Warrant Share
- 1,200,000 Warrants at an exercise price of \$1.29 per Warrant Share
- 1,200,000 Warrants at an exercise price of \$1.54 per Warrant Share

On February 1, 2022, the Company issued 1,000,000 common shares with a fair value of \$0.455 per common share pursuant to the purchase and sale agreement for the equipment and financial assets entered into on September 24, 2021 and amended on January 13, 2022 with the CEO and COO of the Company. The Company recognized a gain on the acquisition of the equipment of \$102,917.

14. Reserves

a. Restricted share units

The Company has established a long-term equity incentive plan (the "LTIP"), which was approved by the Company's shareholders at its annual and special meeting of shareholders on September 6, 2022. The LTIP includes a 10% "rolling" option plan permitting a maximum of 10% of the issue and outstanding common shares of the Company as of the date of any option grant to be reserved for option grants, and a fixed plan permitting up to 11,500,000 common shares of the Company to be reserved for reserved for grant of restricted share units ("RSU"). For the year ended December 31, 2023, the Company recognized share-based compensation expense of \$1,461,237 (December 31, 2022 - \$5,044,907).

Notes to the Consolidated Financial Statements For the years ended December 31, 2023 and 2022

(In Canadian Dollars, unless otherwise noted)



a. Restricted share units (cont'd)

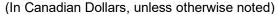
During the year ended December 31, 2023, the Company granted 1,560,000 restricted share units to directors of the Company who opted to reduce their cash compensation as follows:

Grant Date	Number of Restricted Share Units	Vesting terms
January 6, 2023	1,560,000	100% one year following grant

During the year ended December 31, 2022, the Company granted 3,248,976 restricted share units to employees and consultants as follows:

Grant Date	Number of Restricted Share Units	Vesting terms
January 7, 2022	787,244	20% six months following grant date and 20% six months thereafter
January 10, 2022	787,244	20% six months following grant date and 20% six months thereafter
April 4, 2022	787,244	20% six months following grant date and 20% six months thereafter
May 18, 2022	300,000	157,449 on grant date and 142,551 six months after
October 25, 2022	487,244	60% twelve months following grant date, 20% every six months thereafter
October 25, 2022	100,000	60% twelve months following grant date, 20% every six months thereafter
Total	3,248,976	- -

Notes to the Consolidated Financial Statements For the years ended December 31, 2023 and 2022





14. Reserves (cont'd)

b. Restricted share units (cont'd)

Following is a summary of changes in restricted share units outstanding for the year ended December 31, 2023:

	Outstanding
Balance, December 31, 2021	7,587,244
Cancelled	(1,461,732)
Granted	3,248,976
Exercised	(3,492,347)
Balance, December 31, 2022	5,882,141
Granted	1,560,000
Forfeited	(390,000)
Exercised	(2,539,591)
Balance, December 31, 2023	4,512,550

c. Stock options

During the year ended December 31, 2023, the Company did not grant any stock options.

During the year ended December 31, 2022, the Company:

- granted 88,841 stock options exercisable at \$0.41 expiring five years from the date of the grant to management. 20% of 88,841 stock options vest six months after the date of grant and every six months thereafter. The fair value per options granted was \$0.38 and the share-based compensation expense recognized for year ended December 31, 2023, was \$8,394 (December 31, 2022 \$24,175).
- granted 88,841 stock options exercisable at \$0.41 expiring five years from the date of the grant to management. 20% of 88,841 stock options vest six months after the date of grant and every six months thereafter. The fair value per options granted was \$0.37 and the share-based compensation expense recognized for year ended December 31, 2023, was \$8,145 (December 31, 2022 \$23,216).
- granted 150,000 stock options exercisable at \$0.41 expiring five years from the date of the grant to a consultant of the Company. 20% of 150,000 stock options vest six months after the date of grant and every six months thereafter. The fair value per options granted was \$0.34. The consultant has been terminated. The vested stock options were forfeited and the unvested stock options were cancelled resulting in a reversal of share-based compensation expense recognized for the year ended December 31, 2023, of \$14,511 (December 31, 2022 \$20,526).

Notes to the Consolidated Financial Statements For the years ended December 31, 2023 and 2022

(In Canadian Dollars, unless otherwise noted)



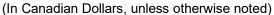
14. Reserves (cont'd)

- b. Stock options (cont'd)
 - extended the expiry date of 1,000,000 stock options that were granted to a director of the Company from February 6, 2022, to April 6, 2022.
 - granted 88,841 stock options exercisable at \$0.61 expiring five years from the date of the grant to management. 20% of 88,841 stock options vest six months after the date of grant and every six months thereafter. The fair value per options granted was \$0.50 and the share-based compensation expense recognized for the year ended December 31, 2023, was \$14,903 (December 31, 2022 \$26,049).
 - granted 750,000 stock options exercisable at \$0.50 expiring five years from the date of the grant to an employee of the Company. 20% of 750,000 stock options vest six months after the date of grant and every six months thereafter. The fair value per options granted was \$0.42 and the share-based compensation expense recognized for the year ended December 31, 2023, was \$90,606 (December 31, 2022 \$194,369).
 - granted 88,841 stock options exercisable at \$0.35 expiring five years from the date of the grant to management. 20% of 88,841 stock options vest six months after the date of grant and every six months thereafter. The fair value per options granted was \$0.29 and the share-based compensation expense recognized for the year ended December 31, 2023, was \$9,524 (December 31, 2022 \$13,262).
 - granted 375,000 stock options exercisable at \$0.13 expiring five years from the date of the grant to a consultant. 20% of 375,000 stock options vest six months after the date of grant and every six months thereafter. The fair value per options granted was \$0.10 and the share-based compensation expense recognized for the year ended December 31, 2023, was \$16,062 (December 31, 2022 \$20,312).
 - granted 10,000 stock options exercisable at \$0.13 expiring five years from the date of the grant to a consultant. 20% of 10,000 stock options vest six months after the date of grant and every six months thereafter. The fair value per options granted was \$0.10 and the share-based compensation expense recognized for the year ended December 31, 2023, was \$428 (December 31, 2022 \$542).

During the year ended December 31, 2021, the Company:

- granted 250,000 stock options exercisable at \$0.485 expiring five years from the date of the grant to management. 100,000 stock options vest immediately on the date of the grant and 50,000 on each six-month anniversary of the date of grant thereafter. The fair value per options granted was \$0.38 and the share-based compensation expense recognized for the year ended December 31, 2023, was \$2,278 (December 31, 2022 \$35,245); and
- granted 88,841 stock options exercisable at \$0.53 expiring five years from the date of the grant to management. 88,841 stock options vest six months after the date of grant and every six months thereafter. The fair value per options granted was \$0.44 and the share-based compensation expense recognized for the year ended December 31, 2023, was \$9,336 (December 31, 2022 \$974).

Notes to the Consolidated Financial Statements For the years ended December 31, 2023 and 2022





14. Reserves (cont'd)

b. Stock options (cont'd)

The following weighted average assumptions were used in the valuation of stock options granted in the Black-Scholes Option Pricing model:

	2023	2022
Risk-free interest rate	-	1.27% - 3.66%
Expected life (years)	-	3.06
Annualized volatility	-	117.12%
Dividend rate	-	0.00%

The following is a summary of changes in stock options:

		Weighted-average exercise price
	Options outstanding	(\$)
Balance, December 31, 2021	6,675,341	0.42
Granted	426,523	0.24
Forfeited	(150,000)	0.60
Cancelled	(396,500)	0.53
Exercised	(1,900,000)	0.14
Balance, December 31, 2022	4,655,364	0.50
Forfeited	(2,263,841)	0.41
Balance, December 31, 2023	2,391,523	0.59

The stock options outstanding and exercisable as at December 31, 2023, are as follows:

Outstanding	Exercisable	Exercise price (\$)	Grant date	Expiry date
90,000	90,000	0.500	February 20, 2018	February 19, 2028
150,000	150,000	0.600	February 20, 2018	February 19, 2028
100,000	100,000	0.510	May 3, 2021	May 3, 2024
250,000	250,000	0.485	August 27, 2021	August 27, 2026
2,000,000	2,000,000	0.490	September 1, 2021	September 1, 2026
650,000	650,000	0.560	September 24, 2021	September 24, 2026
88,841	71,073	0.530	December 21, 2021	December 21, 2026
88,841	53,305	0.410	January 7, 2022	January 7, 2027
88,841	53,305	0.410	Janaury 10, 2022	Janaury 10, 2027
88,841	53,305	0.350	May 18, 2022	May 18, 2027
10,000	8,000	0.130	October 25, 2022	October 25, 2027
3,605,364	3,478,988			

For the year ended December 31, 2023, the Company recognized share-based compensation expense of \$145,166 (2022 - \$721,999). The weighted average remaining life of the stock options is 2.76 years.

Notes to the Consolidated Financial Statements For the years ended December 31, 2023 and 2022

(In Canadian Dollars, unless otherwise noted)



14. Reserves (cont'd)

c. Warrants

Following is a summary of changes in warrants outstanding for the year ended December 31, 2023:

	Weighted	d-average exercise
	Warrants	price (\$)
Balance, December 31, 2021	39,399,690	0.81
Issued	19,437,500	1.04
Expired	(3,846,154)	0.50
Balance, December 31, 2022	54,991,036	0.94
Expired	(3,846,154)	0.50
Balance, December 31, 2023	51,144,882	0.94

The warrants outstanding as at December 31, 2023, are as follows:

Outstanding	Exercise price (\$)	Expiry date
14,794,700	0.82	March 26, 2026
887,682	0.63	March 26, 2026
16,025,000	0.95	November 11, 2026
2,687,500	0.54	May 20, 2027
2,687,500	0.79	May 20, 2027
2,687,500	1.04	May 20, 2027
2,687,500	1.29	May 20, 2027
2,687,500	1.54	May 20, 2027
1,200,000	0.54	June 9, 2027
1,200,000	0.79	June 9, 2027
1,200,000	1.04	June 9, 2027
1,200,000	1.29	June 9, 2027
1,200,000	1.54	June 9, 2027
51,144,882	0.94	

The weighted average remaining life of the warrants is 2.88 years.

15. Related Party Transactions

Parties are considered to be related if one party has the ability, directly or indirectly, to control the other party or exercise significant influence over the other party in making financial and operating decisions. Related parties may be individuals or corporate entities. A transaction is considered to be a related party transaction when there is a transfer of resources, services or obligations between related parties.

Notes to the Consolidated Financial Statements For the years ended December 31, 2023 and 2022

(In Canadian Dollars, unless otherwise noted)



15. Related Party Transactions (cont'd)

Key Management Compensation

Key management personnel include those persons having authority and responsibility for planning, directing and controlling the activities of the Company as a whole. The Company has determined that key management personnel consist of the Company's corporate officers.

The remuneration of directors and other members of key management personnel during the year ended December 31, 2023, and 2022, are as follows:

Year ended December 31, 2023	Salaries	C	Director/ Consulting Fees		are-based pensation		Total
Chief Executive Officer	\$ 134,908	\$	23,309	\$	450,803	\$	609,020
Chief Operating Officer and President	146,167		23,309		450,803		609,020
Chief Financial Officer	-		157,379		68,161		225,540
Chief Field Operations and Manufacturing Officer	157,669		-		109,518		267,187
Chief Technology Officer	157,669		-		99,920		257,589
Non-executive directors	 -		66,538		24,454		90,992
	\$ 596,413	\$	270,535	\$ 1	1,203,659	\$ 2	2,070,607
Voor anded December 21		_	Director/	Cha	are-based		
Year ended December 31,	Colorias	C	Consulting				Tatal
2022	Salaries		Fees	com	pensation		Total
Chief Executive Officer	\$ 147,784	\$	40,256	\$ 1	1,925,544	\$ 2	2,113,584
Chief Operating Officer and President	153,351		40,256	1	1,925,544	2	2,119,151
Chief Financial Officer	-		144,077		162,428		306,505
Chief Field Operations and Manufacturing Officer	182,064		-		325,607		507,671
Chief Technology Officer	170,660		-		279,077		449,737
Non-executive directors			122,524		337,203		459,727

At December 31, 2023, the Company owes a balance recorded within accounts payable and accrued liabilities:

\$ 347,113

\$ 4,955,403

- \$25,506 (December 31, 2022 - \$10,666) to a company controlled by the CFO of the Company.

\$ 653,859

At December 31, 2023, the Company has receivables of \$101,518 (December 31, 2022 – \$95,511) of which \$44,381 (December 31, 2022 - \$38,035) is non-current. The outstanding balance is fully repaid subsequent to year end. The interest rate charged to these loans are 110% of the applicable federal rates derived from the Internal Revenue Agency.

\$ 5,956,375

Notes to the Consolidated Financial Statements For the years ended December 31, 2023 and 2022

(In Canadian Dollars, unless otherwise noted)



16. Income Taxes

A reconciliation of the expected income tax recovery to the actual income tax recovery is as follows:

	Year ended December 31, 2023	Year ended December 31, 2022
Income (loss) before income taxes	\$ (5.479.934)	\$ (45,031,066)
Statutory tax rate	27.0%	30.7%
Expected income tax expense (recovery) at the		
statutory tax rate	\$ (1,479.582)	\$ (13,837,134)
Non-deductible items and other	, ,	,
Permanent difference	21,679	989,860
Utilization of non-capital losses	-	-
Change in deferred tax benefits not recognized	1,461,050	11,530,781
Income tax expense (recovery)	\$ 3,147	\$ (1,316,493)

The approximate tax effect of each item that gives rise to the Company's deferred tax assets as at December 31, 2023 and 2022 are as follows:

	Year ended December 31, 2023	Year ended December 31, 2022
Deferred income tax assets		_
Non-capital losses	\$ 16,266,525	\$ 12,965,000
Property and equipment	-	(19,000)
Other	-	(214,000)
Total	16,266,525	12,732,000
Allowance	(16,266,525)	(12,732,000)
Net deferred income tax assets	\$ =	\$ - · · · · · · · · · · · · · · · · · · ·

The Company's movement of net deferred tax assets is described below:

	Year ended December 31, 2023	Year ended December 31, 2022
At January 1 Deferred income tax recovery through statement of	\$ -	\$ 185,889
profit or loss	-	(198,586)
Translation adjustment	-	12,697
At December 31	\$ -	\$ -

Deferred tax assets have not been recognized in respect of these items because it is not probable that future taxable profit will be available against which the Company can utilize the benefits therefrom.

Notes to the Consolidated Financial Statements For the years ended December 31, 2023 and 2022

(In Canadian Dollars, unless otherwise noted)



16. Income Taxes (cont'd)

The Company has the following deductible temporary differences that have been recognized.

	De	ecember 31, 2023	Expiry date range	De	ecember 31, 2022	Expiry date range
Deferred tax assets Non-capital losses						
Canada	\$	9,698,409	2038 to 2043	\$	4,656,937	2038 to 2042
UK	\$	-	No expiry	\$	-	No expiry
USA	\$	50,547,978	No expiry	\$	47,432,600	No expiry

17. Financial Instruments and Risk Management

The Company's financial instruments are exposed to certain financial risks, including currency risk, credit risk, liquidity risk and commodity price risk.

Credit risk

Credit risk is the risk of loss associated with counterparty's inability to fulfill its payment obligations. The financial instruments that represent a potential concentration of credit risk consist primarily of cash, digital currencies, deposits and receivables. The Company limits its exposure to credit loss by placing its deposits with Tier-1 Canadian financial institutions. The accrued receivables are current and relates to credits and coupons that were sold. The carrying amount of financial and digital assets represents the maximum credit exposure.

	December 31, 2023	December 31, 2022		
Digital currencies	\$ 1,840,251	\$ 39,499		
Deposit	972,943	3,381,471		
Receivables	87,548	157,854		
Accrued receivable	-	1,240,733		
	\$ 2,900,742	\$ 4,819,557		

The Company's property and equipment were pledged as collateral to the convertible loan holders. There is a risk that the convertible loan holders may be concerned and change credit terms as a result. The Company believes it has no significant credit risk other than what is disclosed.

Liquidity risk

Liquidity risk is the risk that the Company will not be able to meet its financial obligations. The Company manages its liquidity risk by ensuring that it has enough cash to meet its financial liabilities. As at December 31, 2023, the Company had a working capital surplus of \$173,427 (December 31, 2022 - \$6,006,094), the majority of which is comprised of a cash balance of \$726,973 (December 31, 2022 - \$3,224,504), digital currencies balance of \$1,840,251 (December 31, 2022 - \$39,499), accrued receivable of \$nil (December 31, 2022 - \$1,240,733) and deposits of \$972,943 (December 31, 2022 - \$3,381,471) to settle current liabilities of \$3,672,913 (December 31, 2022 - \$2,463,752).

Notes to the Consolidated Financial Statements For the years ended December 31, 2023 and 2022

(In Canadian Dollars, unless otherwise noted)



17. Financial Instruments and Risk Management (cont'd)

Liquidity risk (cont'd)

Cash flows related to the accounts payable and accrued liabilities and convertible debt included below may occur at different times or amounts. A maturity analysis of the Company's outstanding obligations at December 31, 2023 is as follows:

	Accounts payable and accrued			
	liabilities	Lease liability	Convertible debt	Total
2024	\$ 2,118,675	\$ 1,823,283	\$ -	\$ 3,941,958
2025	-	654,252	5,733,728	6,387,980
2026	-	-	-	-
Total	\$ 2,118,675	\$ 2,477,535	\$ 5,733,728	\$ 10,329,938

Market risk

Market risk is the risk of loss that may arise from changes in market factors such as Bitcoin prices, interest rates, foreign exchange rates and equity prices.

Bitcoin

The Company has digital currencies, Bitcoin, on December 31, 2023, that is subject to market pricing and price volatility. Bitcoin prices are affected by various forces including global supply and demand, interest rates, exchanges rates, inflation or deflation and the political and economic conditions. Further, bitcoin has no underlying backing or contracts to enforce recovery of invested amounts. The profitability of the Company is related to the current and future market price of bitcoin; in addition, the Company may not be able to liquidate its holdings of bitcoin at its desired price if necessary. Investing in bitcoin is speculative, prices are volatile and market movements are difficult to predict. Supply and demand for such currencies change rapidly and are affected by a variety of factors, including regulation and general economic trends. Bitcoin has a limited history, its fair values have historically been volatile and the value of bitcoin held by the Company could decline rapidly. A decline in the market prices of bitcoin could negatively impact the Company's future operations. Historical performance of bitcoin is not indicative of their future performance. The Company recorded a gain on revaluation of digital currencies in the amount of \$142,686 during the year ended December 31, 2023 (December 31, 2022 - \$724,553).

The Company does not hedge its Bitcoin balances but will actively monitor Bitcoin pricing, market volatility and its own balance of Bitcoin to determine an appropriate risk mitigation strategy.

Interest rate risk

Interest rate risk is the risk that the fair value of future cash flows of a financial instrument will fluctuate because of changes in market interest rates. The Company is exposed to interest rate risk on the variable rate of interest earned on bank deposits and right of use leases. The interest rate risk on bank deposits is insignificant as the deposits are short term. The interest rate on the Company's convertible loan are fixed in nature and have limited exposure to change in interest rates.

Notes to the Consolidated Financial Statements For the years ended December 31, 2023 and 2022

(In Canadian Dollars, unless otherwise noted)



17. Financial Instruments and Risk Management (cont'd)

Foreign currency risk

Foreign currency risk is the risk that the fair values of future cash flows of a financial instrument will fluctuate because they are denominated in currencies that differ from the respective functional currency. The Company is exposed to currency risk as the entities operated in Canada holds financial assets in US dollars and in digital currencies while its functional currency is the Canadian dollar. The Company does not hedge its exposure to fluctuations in foreign exchange rates.

If the US dollar had changed against the Canadian dollar by 10% at year end, the Company's net loss and comprehensive loss after taxes would change by approximately \$1,039,000 (December 31, 2022 – \$94,943), resulting from the translation of the US dollar denominated financial instruments.

Custody risk

The Company holds its digital currencies with a third-party custodian. The Company's custody strategy is designed to maximize liquidity and efficient sourcing of its digital currencies by making those assets readily available to deploy. The Company constantly monitors its cash and the digital currencies balance it maintains with its custodian.

Prior to onboarding a new custodian, the Company performs extensive due diligence procedures, which include, but are not limited to, internal control procedures to ensure security, availability, integrity and confidentiality of custodian's information and systems. The Company's custodian is SOC 2 Type II certified and undergo a SOC 2 Type II review on an ongoing basis. The Company reviews its custodian's SOC 2 report to ensure they maintain a secure technology infrastructure and that their systems are designed and operating effectively. Additionally, the Company reviews its own complementary user entity controls in conjunction with the custodian's controls to ensure that applicable trust services criteria can be met. The Company has no reason to believe it will incur any expense associated with security breach, computer malware and computer hacking attacks because (i) it has no known or historical experience of claims to use as a basis of measurement, (ii) it accounts for and continually certifies the amount of digital assets within its controls, and (iii) it has established security around custodial private keys to minimize the risk of theft or loss.

On November 7, 2023, the Company completed its transition to a new service provider for bitcoin custody that is licensed, regulated and insured. Prior to the transition, the Company performed extensive due diligence, examining the new custodian's internal control procedures to ensure security, availability, integrity and confidentiality of the custodian's information and systems. The Company's new custodian maintains SOC 1 Type II and SOC 2 Type II compliance, which the Company reviews periodically to ensure the custodian maintains a secure technology infrastructure and that its systems are designed and operating effectively. The Company expects to realize significant cost savings after completing the transition.

Loss of access risk

The loss of access to the private keys associated with the Company's digital currencies holdings may be irreversible and could adversely affect an investment. Digital currencies controllable only by an individual that possesses both the unique public key and private key or key relating to the "digital wallet' in which the cryptocurrency is held. To the extent a private key is lost, destroyed or otherwise compromised and no backup is accessible, the Company may be unable to access the digital currencies. At December 31, 2023, 32.91 bitcoin equivalent to \$1,840,251 are held with the Company's third party custodian (2022 – 1.76 bitcoin equivalent to \$39,449).

Notes to the Consolidated Financial Statements For the years ended December 31, 2023 and 2022

(In Canadian Dollars, unless otherwise noted)



17. Financial Instruments and Risk Management (cont'd)

Fair value hierarchy

The Company applied the following fair value hierarchy for financial instruments that are carried at fair value. The hierarchy prioritizes the inputs used in the valuation methodologies in measuring fair value into three levels.

The three levels are defined as follows:

- Level 1 inputs to the valuation methodology are quoted prices (unadjusted) for identical assets or liabilities in active markets.
- Level 2 inputs to valuation methodology include quoted prices for similar assets and liabilities in active
 markets, and inputs that are observable for the asset or liability, either directly or indirectly, for
 substantially the full term of the financial instrument.
- Level 3 inputs to the valuation methodology are unobservable and significant to the fair value measurement.

The Company's investment in the private company is classified as FVTPL and are recorded at fair value using unobservable inputs and are therefore classified as level 3 within the fair value hierarchy. The net asset value of the private company and is used to adjust the investment to fair value.

The Company's investment in associates, over which it has significant influence, is recorded using the equity method of accounting, whereby the investment is initially recorded at cost, adjusted to recognize the Company's share of earnings or losses and reduced by dividends received.

The carrying value of the Company's receivables. Accrued receivable, accounts payable and accrued liabilities, deposits, interest payable and loan payable approximates fair value because of the relatively short periods to maturity of these instruments and the low credit risk.

18. Capital Management

The Company's objective when managing capital is to maintain liquidity while providing returns to shareholders and benefits for other stakeholders.

The Company includes equity, comprised of share capital and deficit in the definition of capital.

The Company's primary objective with respect to its capital management is to ensure that it has sufficient cash resources for its operations and to fund the identification and evaluation of potential acquisitions. To secure the additional capital necessary to pursue these plans, the Company may attempt to raise additional funds through the issuance of equity or by securing strategic partners.

The Company monitors capital on the basis of maintaining sufficient cash flow to comply with financial obligations.

Notes to the Consolidated Financial Statements For the years ended December 31, 2023 and 2022





19. Non-Cash Transactions

		Year ended	Year ended
	Dec	ember 31, 2023	December 31, 2022
Cash and cash equivalents consists of:			
Cash	\$	199,708	1,168,454
Guaranteed Investment Certificate		-	2,056,050
Money Market Funds		385,879	-
Cash held with digital currencies custodian		141,386	-
Total Cash and cash equivalents		726,973	3,224,504
Non-cash transactions:			
Transfer of deposits to property and equipment		2,683,456	-
Shares issued for convertible debt settlement		11,866,145	-
Shares issued for RSU		267,665	1,301,996
Shares issued for mining equipment		-	239,816
Right of use assets		2,724,228	-
Warrants issued in connection with private placement		-	4,141,251
Bitcoin mined		10,924,611	8,809,104
Bitcoin paid for services		883,085	1,415,832
Bitcoin received from sale of coupons	\$	185,313	-

20. Segmented Information

Management monitors the operating results of its business units separately for the purpose of making decisions about resource allocation and performance assessment.

The following summarizes relevant financial information geographically. The Company's bitcoin mining operations are located in the USA and its livestock business is located in UK.

December 31, 2023	Canada (\$)	USA (\$)	UK (\$)	Total (\$)
Revenue	-	10,924,611	-	10,924,611
Cost of sales	-	12,951,226	-	12,951,226
Income tax expense (recovery)	-	3,147	-	3,147
Net income/(loss)	(2,364,561)	(3,116,608)	-	(5,481,169)
Non-current assets	1,666,719	13,211,834	-	14,878,553

December 31, 2022	Canada (\$)	USA (\$)	UK (\$)	Total (\$)
Revenue	-	8,809,104	-	8,809,104
Cost of sales	=	14,025,482	-	14,025,482
Income tax expense (recovery)	(1,316,493)	198,586	-	(1,117,907)
Net income/(loss)	(11,678,802)	(33,310,017)	(42,247)	(45,031,066)
Non-current assets	5,939,963	11,353,941	-	17,293,904

Notes to the Consolidated Financial Statements For the years ended December 31, 2023 and 2022

(In Canadian Dollars, unless otherwise noted)



21. Contingencies

Management believes that adequate provisions have been made where required and the ultimate resolution with respect to any claim will not have a material adverse effect on the financial position or results of operations of the Company.

22. Subsequent Events

• On March 6, 2024, the Company entered into a binding share exchange agreement (the "Share Exchange Agreement") providing for a merger with Kungsleden Inc. ("Kungsleden"), a Delaware corporation.

Pursuant to the Share Exchange Agreement, it is expected that Cathedra will acquire all of the outstanding shares of Kungsleden from Kungsleden shareholders in exchange for proportionate voting shares of Cathedra (the "Transaction"). The Transaction will constitute a reverse takeover of Cathedra, such that, upon closing, the former Kungsleden shareholders will own (on a non-diluted basis) approximately 77.5% of the equity of Cathedra as it exists on closing (the "Resulting Issuer") and Kungsleden will become a wholly owned subsidiary of the Resulting Issuer, with the board of the Resulting Issuer directing the operations of Cathedra and Kungsleden. Upon completion of the Transaction, it is expected that the Resulting Issuer will be a Tier 2 Technology issuer listed on the TSX Venture Exchange (the "TSX-V").

Closing of the Transaction is expected occur in the second quarter of 2024 and is subject to certain conditions precedent, including, but not limited to: obtaining the required shareholder approvals; Cathedra having obtained the required exemption from, or waiver of, the TSX-V sponsorship requirements; obtaining any applicable regulatory approvals; TSX-V approval and any third-party consents required for the Transaction; and other customary conditions for transactions of this nature.

• The Company announced that, in connection with the closing of the Transaction, it intends to amend the conversion price (the "Repricing") of 3.5% senior secured convertible debentures of the Corporation due November 11, 2025 (the "Maturity Date") originally issued to the debenture holder on November 11, 2021 (the "Debentures"), from C\$0.78 to C\$0.15. The aggregate principal amount outstanding of the Debentures as of the date hereof is C\$5,733,728. The Repricing is conditional on Cathedra entering into a definitive agreement with the holders of the Debentures in respect of the Repricing and completion of the Transaction.

The remaining outstanding principal amount of the Debentures following the Repricing will continue to bear interest at a rate of 3.5% per annum, payable quarterly in arrears on the last day of March, June, September and December of each year until the Maturity Date.

The Repricing is subject to the receipt of regulatory approvals, including the approval of the TSX-V.